**USENIX** Association

# Proceedings of the 5th Smart Card Research and Advanced Application Conference

San Jose, California, USA November 21–22, 2002



© 2002 by The USENIX Association All Rights Reserved For more information about the USENIX Association: Phone: 1 510 528 8649 FAX: 1 510 548 5738 Email: office@usenix.org WWW: <u>http://www.usenix.org</u> Rights to individual papers remain with the author or the author's employer. Permission is granted for noncommercial reproduction of the work for educational or research purposes. This copyright notice must be included in the reproduced paper. USENIX acknowledges all trademarks herein.

# Extending Tamper-Proof Hardware Security to Untrusted Execution Environments

Sergio Loureiro, Laurent Bussard, and Yves Roudier

Institut Eurecom, 2229 route des Crêtes, B.P. 193 06904 Sophia Antipolis, France {loureiro, bussard, roudier}@eurecom.fr

## Abstract

This paper addresses mobile code protection with respect to potential integrity and confidentiality violations originating from the untrusted runtime environment where the code execution takes place. Both security properties are defined in a framework where code is modeled using Boolean circuits. Two protection schemes are presented. The first scheme addresses the protection of a function that is evaluated by an untrusted environment and yields an encrypted result only meaningful for the party providing the function. The second scheme addresses the protection of a piece of software executed by an untrusted environment. It enforces the secure execution of a series of functions while allowing interactions with the untrusted party. The latter technique relies on trusted tamper-proof hardware with limited capability. Executing a small part of the computations in the tamper-proof hardware extends its intrinsic security to the overall environment.

## **1** Introduction

The mobile code paradigm is becoming increasingly praised for its flexibility in the management of remote computers and programmable devices. Unsurprisingly, more flexibility leads to new challenging security problems. Mobile code presents vulnerabilities unheard of in the traditional programming world. On one hand, attacks may be performed by mobile programs against a remote execution environment and its resources. On the other hand, a mobile code may be subverted by a malicious remote execution environment. The former issue has been widely addressed [25], for instance through containment mechanisms like the sandbox, the appletfirewall, etc., but few solutions deal with the latter.

This paper extends our work on the protection of mobile code [23], [24]. The problem addressed here is as follows: Alice (A) wants a piece of code to be executed on Bob's (B) workstation, the result of its execution being eventually returned to A. However, B cannot

be trusted and might try to modify the execution of this program. In addition, in the context of mobile code, interacting with A during the program execution is not an option. In other words, the code sent by A must be executed autonomously by B who only provides additional input parameters. It is necessary to ensure that B cannot get information about the semantics of the code provided by A and that A can be assured, without performing the computation herself, that the execution has not been tampered with. This is different from volunteer computing scenarios [34] such as Seti@home where data to treat is provided by A.

In this model, "integrity of execution" means that *B* cannot alter the execution of the program and surreptitiously modify its results. "Confidentiality of execution", sometimes termed "privacy of computation" although it bears no relationship with anonymity, aims at preventing the disclosure of program semantics. Integrity and confidentiality are tightly entangled in our proposal because of the cryptographic protection scheme used. However, confidentiality and integrity are

independent properties and thus will be evaluated separately in each solution.

The use of tamper-proof hardware (TPH) has long been the only solution for protecting the execution of critical programs from an untrusted party: the program is completely executed within the hardware that is trusted by the code owner. With the advent of mobile code, TPH has logically been advocated as the most obvious solution for protecting a program from its untrusted execution environment. [43] is a good example of this hardware-only trend. However, existing solutions based on tamper-proof hardware suffer from inherent limitations ranging from the cost and difficulty of retrofitting tamper-proof and powerful cryptographic boards on everybody's workstations to the lack of computing power in smart cards.

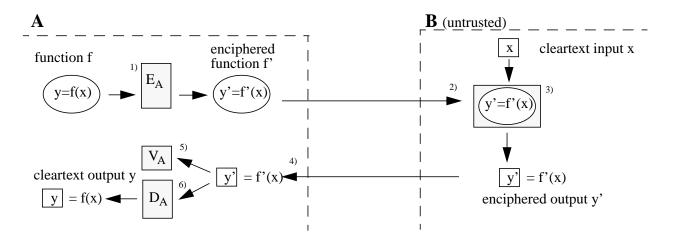
Prompted by the limitation of TPH-based solutions, alternative approaches were brought up as application-specific solutions [10], solutions aimed at protecting specific classes of mathematical functions [33], [32], or even empirical and mathematically unfounded ones like obfuscation [16]. Our proposal also takes into account the inherent limitations of tamper-proof hardware. Mathematical functions, which can be represented by Boolean circuits, are a building block for programs. Section 2 presents a scheme ensuring a secure non-interactive evaluation of such functions. To this end, the circuit implementing the function is encrypted using a technique inspired by the McEliece public key scheme [28]. Based on this solution, Section 3 describes a scheme for the secure non-interactive evaluation of a piece of soft-

ware consisting of the combination of several functions and of a control structure scheduling these functions. In this case, a Tamper-Proof Hardware acting on behalf of the party providing the mobile code is required. Executing a small part of the computations in the TPH extends the intrinsic security of the TPH to the overall environment. In Section 4, this solution is compared with similar approaches dealing with integrity or confidentiality of execution.

## **2** Protecting Functions

As a first step towards integrity and confidentiality of execution, a solution for protecting mathematical functions is proposed. This solution is inspired by the work of Sander and Tschudin [33], [32], who devised a function hiding scheme for non-interactive protocols (see Section 4.1).

Figure 1 describes the main steps of the function protection process using this solution. Using  $E_A$ , function fis encrypted by its originator A into a new function f'. The untrusted host B evaluates f' on the cleartext input xand gets y' as the encrypted result of this evaluation. Using the secret decryption algorithm  $D_A$ , A can retrieve y that is the cleartext result of the original function f, based on the following property of the function hiding scheme:  $y = D_A(y') = D_A(f'(x)) = D_A(E_A(f(x))) = f(x)$ . Moreover, an integrity verification algorithm  $V_A$  is used by A to check the computation performed by B.



#### Figure 1: Evaluating an encrypted function on an untrusted host.

1) the function is encrypted; 2) the encrypted function is sent to the untrusted host (confidentiality); 3) the encrypted function is evaluated with cleartext inputs; 4) the encrypted result is sent back to A; 5) the result is verified (integrity); 6) Decipherment is performed to obtain the cleartext result.

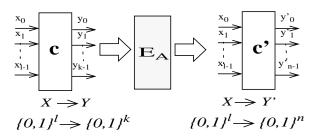


Figure 2: Construction of the encrypted circuit c'.

## 2.1 Computational Model

This section defines the mechanisms required to ensure integrity and confidentiality of execution in an untrusted environment. Section 2.2 describes more precisely how those concepts are implemented in our approach.

#### **General Overview**

Since fixed-length inputs and outputs are used, it is possible to deal with functions using a Boolean circuit representation. Let us represent the function f with a circuit called c (in the sequel of this paper, circuit and function are largely used as equivalents). The number of binary inputs (l) and outputs (k) will be defined according to the possible input and output values of the function. X is the unrestricted set of all possible inputs (e.g.  $\{0,1\}^l$ ).  $F_{l,k}$  represent the family of Boolean circuits with linputs and k outputs ( $X \rightarrow Y$ ). Circuit  $c \in F_{l,k}$ defines a relation between input  $x \in X$  and output  $y = \{c(x_i) | (x_i \in X)\}, y \in Y, Y \subseteq \{0, 1\}^k$ . The circuit c may also be seen as a set of k functions:  $\{0,1\}^{l} \rightarrow \{0,1\}$ . Each of these functions is defined by a Boolean equation. The corresponding k equations are the inputs to algorithm  $E_A$  (Figure 2). The result is a set of *n* Boolean equations that define a new Boolean circuit  $c' \in F_{l,n}$ . The circuit c' defined by A is evaluated by B who provides input data  $x \in X$ , but the encryption by  $E_A$  prevents the disclosure of c to B. Look at Section 2.2 for details on the encryption mechanism  $E_A$ .

#### **Confidentiality of Execution**

The circuit  $c'=E_A(c)$  preserves the confidentiality of c if it is computationally infeasible to derive c from c'. A decryption algorithm  $D_A$  must be used in order to retrieve the desired cleartext result y=c(x) from the obtained ciphertext result y'=c'(x). A polynomial time decryption algorithm is necessary to remain realistic.

## **Integrity of Execution**

Alice receives a ciphertext result y' corresponding to the evaluation of the encrypted circuit c' with Bob's cleartext inputs. Alice should be able to retrieve from y' the cleartext result y corresponding to the evaluation of the circuit c using the same input.  $V_A$  has to define a polynomial time verification of this result since for practical applications, the circuit owner must be able to efficiently verify the result of the circuit execution. The verifier concept is introduced to address the problem of integrity of execution. The verifier shares some similarities with CS Proofs [29] in that there can exist invalid proofs but those should be hard to find. Basically, the verifier concept relies on the difficulty of finding valid values (y') that do not correspond to valid cleartext outputs (y). Using the terminology of [9], Alice's verifier  $V_A$  checks that there exists an x such that y=c(x). It can be defined as follows:

if  $y \notin \{c(x_i) | (x_i \in X)\}$  then  $p(V_A(y') = Accept) < \delta$ 

Even if the result is verified and cannot be forged randomly, a malicious remote host is able to identify possible outputs of a circuit for chosen inputs. Therefore, integrity of execution alone (i.e. without confidentiality of execution) does not prevent B from performing several executions of the circuit and selecting the best result. A scheme that ensures both integrity and confidentiality of execution is thus highly desirable.

### 2.2 Detailed Protection Scheme

This section presents our solution to encrypt functions. A technique derived from the McEliece [28] public key cryptosystem is used. Unlike the McEliece scheme that encrypts data, our approach encrypts functions. Moreover, this asymmetric scheme is used as a symmetric one by keeping both public and private keys secret. As a result, part of the attacks possible against the McEliece cryptosystem are not relevant in our scheme because attackers do not know the public key.

#### **Circuit Encryption**

All Boolean equations of the original plaintext circuit *c* are encrypted using the McEliece technique [28] where data are replaced by equations  $c' = E_A(c)$ :

$$\begin{bmatrix} y'_0 \dots y'_{n-1} \end{bmatrix} = \begin{bmatrix} y_0 \dots y_{k-1} \end{bmatrix} SGP + \begin{bmatrix} z_0 \dots z_{n-1} \end{bmatrix}$$

Boolean equations  $y_i = f_i(x_0.x_{l-1})$  are multiplied by the  $k \times n$  matrix *SGP* (for more details on Boolean circuit encryption, look at Figure 3). *G* is a generating matrix for a [n,k,t] Goppa code *C* [27] and *t* is the number of errors that the code is able to correct. *P* is a random  $n \times n$  permutation matrix. Because of the importance of hiding the systematic form of the code [13], an additional matrix *S* is used. *S* is a random dense  $k \times k$  non-singular matrix. *S*, *G* and *P* are kept secret by Alice. The SGP matrix multiplication leads to a linear composition of each cleartext Boolean equation of *c*. The difference with respect to the original McEliece scheme is that the result of the encryption is interpreted as Boolean equations defining the encrypted circuit.

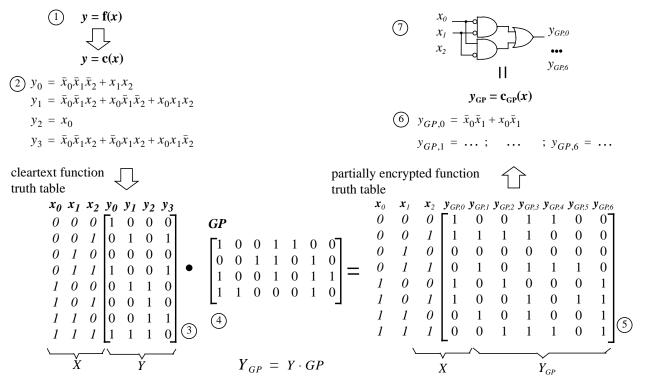
In addition to the SGP multiplication, algorithm  $E_A$  introduces errors in the circuit in order to detect integrity attacks and prevent confidentiality attacks as explained below. As error-correcting codes, Goppa

codes allow to efficiently remove these errors at decoding time. Errors introduced by  $E_A$  can be viewed as an error circuit that, given an *l*-bit argument, returns an *n*bit string with a Hamming weight of *t* that is computationally indistinguishable from a random *n*-bit vector with the same weight. Such a function, called *z*, computationally indistinguishable from the set of functions satisfying the weight restriction exists. [31] proposes an efficient construction for functions that output words of a given weight.

## **Encrypted Circuit Evaluation and Verification**

Once c' is created, the protocol between Alice and Bob is the following:

- Alice sends *c*' to Bob.
- Bob evaluates c' on his data  $x \in X$  and gets the result  $y'=c'(x) \in Y'$ . There is an increase in the number of Boolean outputs while the number of inputs is kept unchanged. The result y' is then sent to Alice.



## Figure 3: Encrypting a circuit : basic steps

For clarity sake, only *GP* matrix multiplication is represented. It produces a partially encrypted circuit  $c_{GP}$  To obtain the encrypted circuit c', it necessary to use *S* and *z* too. The function to encrypt (1) is represented as a Boolean circuit c (2). The output matrix *Y* (3) is multiplied by *GP* (4). The result (5) is the partially encrypted output matrix  $Y_{GP}$  It can be represented by the corresponding Boolean equations (6) or as a "partially encrypted circuit"  $c_{GP}$  (7).

- Alice decrypts the result (algorithm  $D_A$ ). She first removes permutation  $P: y'P^{-1} = ySG + zP^{-1}$ . Permuting individual error contributions does not change the Hamming weight of the vector and thus,  $w(zP^{-1}) = w(z)$ . The vector z is a correctable error vector since it is defined as: w(z) = t exactly. The decoding algorithm for the code generated by G can correct an error with a weight of at most t, thus Alice is able to retrieve the cleartext result  $y = c(x) \in Y$ and the error vector z from  $zP^{-1}$ .
- Alice finally performs the integrity verification (algorithm  $V_A$ ): if w(z) = t, the output is accepted, tampering with the evaluation of c' is assumed otherwise. For integrity verification, the error weight is fixed. The maximum error weight that can be corrected using Goppa codes is t.

## 2.3 Scheme evaluation

#### **Confidentiality of Execution**

Confidentiality of execution relies on the hardness of retrieving the equations of the circuit *c* after their multiplication with matrix *SGP* and after adding the error *z*. First of all, an enumeration attack to recover the circuit *c* directly from *c*' is unfeasible using the code size proposed by McEliece ( [n=1024, k=524, t=50]). Moreover this attacker requires the public key that is not even available to him here.

Retrieving the error circuit z from circuit c' is another possible attack. It is equivalent to trying to retrieving a subspace from a set of codewords with errors. In another context, this problem was termed Decision Rank Reduction [38] and was proven to be NP-complete. In order to avoid this attack our solution is based on errors with a Hamming weight equal to the maximum correction capability of the code.

Nonetheless, transformation  $E_A$  does not hide everything about circuit *c*. Bob can identify inputs  $(x_i, x_j)$  that have the same cleartext output  $y_i = y_j$  because the distance  $d(y'_i, y'_j)$  between the ciphertext values will be small so that errors remain correctable. In that case,  $y'_i + y'_j = y_i \cdot SGP + z_i + y_j \cdot SGP + z_j = z_i + z_j \pmod{2}$ . An attacker would be able to recognize such values because the Hamming weight of their sum is at most equal to 2t even though he does not know the result cleartext value  $y_i$ . Differential cryptanalyse exploiting the fact that the error circuit z does not completely hide the linearity of the transformation were described in [13] and [7]. These attacks only apply when the public key is available but this one is kept secret in our scheme. Moreover, the identification of ciphertexts corresponding to the same cleartext can be suppressed [35] but implies an increase in the computational complexity of the encryption, decryption, and verification algorithms.

The majority voting attack described in [30], [39] exploits the non-deterministic nature of the cryptosystem to recover the secret code. The probability of success of this attack depends on getting a high number of different ciphertexts for each plaintext. This is not possible in our scheme that keeps secret the public key.

#### **Integrity of execution**

Let us establish the probability that the verifier accept an invalid y'. The set of acceptable cleartext outputs is  $Y \subset \{0,1\}^k$ . Due to the definition of the error function, it is assumed that it is hard to establish any link between the inputs to the error function and the error patterns. Thus, picking a random encrypted output value  $y' \in \{0,1\}^n$  has a probability  $\delta$  of being accepted. A's result y can only be valid if its value is an element of  $Y \subseteq \{0,1\}^{k}$ . The probability of a successful attack can be calculated as "the probability of choosing an y existing in Y" times "the probability of generating a correct error weight". Generating a correct error means finding a t bit vector chosen at random among n bits. The worst case  $(|Y| = 2^k)$  leads to a probability of a successful attack of:  $\delta \le 2^{k-n} \cdot {n \choose t}$ . For a Goppa code [n=1024, k=524, t=101], the probability of a successful attack is:  $\delta \leq 2^{-215}$ 

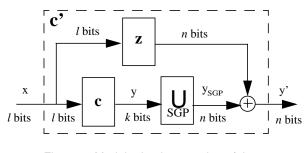


Figure 4: Modular implementation of the encrypted function

#### **Circuit Size Evaluation**

The circuit c' being evaluated by a remote host, it is important to minimize the impact of encryption on the circuit size, measured by its number of logical gates. Expansion rate cannot be calculated because it is specific to the structure of the original circuit. However, it is possible to study the worst case. The encrypted function can be implemented by a modular circuit c' as shown in Figure 4.

In practice, the encrypted function is implemented by a circuit based on simplified equations, the size of this circuit being necessarily smaller than that of the equivalent modular circuit shown in Figure 4. The circuit based on simplified equations offers the same functionality as the three different modules of Figure 4. Integrity and confidentiality properties of the protection scheme do not allow an attacker to retrieve the modular circuit from the equations. The size of the actual encrypted circuit is smaller than the sum of the sizes of the three modules:

$Size_{c'} \leq Size_{SGP} + Size_{z} + Size_{XOR} + Size_{c}$	
\	< \
encryption represented	original
as circuits ( $\alpha$ )	circuit

The matrix *SGP* multiplication transforms the *k* cleartext circuit outputs  $y_i$  into *n* encoded outputs that are noted  $y_{SGP,j}$ : for instance,  $y_{SGP,0} = I \cdot y_1 + (0 \cdot y_2) + I \cdot y_3 + (0 \cdot y_4) + I \cdot y_5$ , and so on. For a given fixed number of inputs and outputs, the size of the *SGP*-encoding circuit (*Size<sub>SGP</sub>*) is fixed (proportional to  $k \cdot n$ ) and the

size of the error circuit  $(Size_z)$  can be chosen. Both are independent of the original circuit size  $(Size_c)$  and thus  $Size_{c'} \leq Size_c + \alpha$ . When the circuit is simple (e.g. y = NOT(x) or y=2x), then  $Size_c << \alpha$  and encrypting a circuit increases significantly the circuit size. However, when the circuit is large compared with the sizes of equivalent circuits for *SGP* multiplication and error, then  $Size_c > \alpha$  and encrypting the circuit has a negligible effect on the circuit size increase:  $Size_c \approx Size_c$ (the size of the *XOR* function being negligible).

## **3** Protecting Functions within a Program

As explained in the previous section, function protection only allows the execution of one function while a program has to perform several functions in sequence. A naïve approach is to represent a program as a single Boolean circuit and protect this one using the function protection scheme described above. Unfortunately, this approach, which requires huge circuits, is totally unrealistic.

We propose a solution to the problem of software protection that consists in delegating the verification and decryption tasks (originally performed by the circuit owner A) to a trusted tamper-proof hardware (TPH) located at the untrusted site (a preliminary proposal was described in [26]). This TPH must be directly accessible by the untrusted host in order to suppress all interactions with the code owner (A) when the software is executed. The suggested solution assures the security of the circuits executed on an untrusted runtime environment. It also makes it possible to securely perform multi-step evaluation of functions. Additionally, this scheme ena-

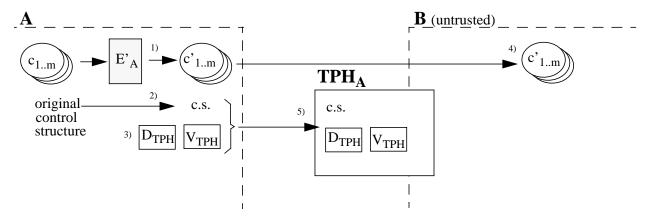


Figure 5: Installation of the program on the untrusted host and trusted TPH.

A has provided a *TPH* to *B*. 1) the functions used by the program (i.e. Boolean circuits in our implementation) are encrypted; 2) the control structure is modified to call those new functions; 3) the verification and decryption algorithm corresponding to the encryption are generated 4) the encrypted functions are sent to the untrusted host; 5) The control structure and the verification and decryption algorithms are sent to the *TPH* using a secure channel.

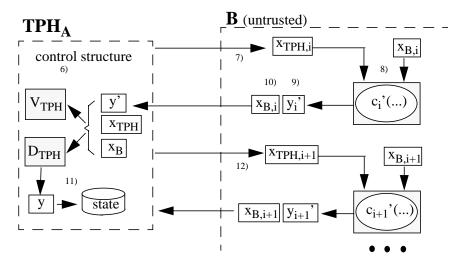


Figure 6: Evaluating an encrypted program on the untrusted host .

6) The *TPH* calls a function according to the control structure; 7) the TPH can input intermediate results; 8) the selected encrypted function is executed with data provided by B and/or TPH; 9) The encrypted result is returned to the TPH; 10) the inputs are used to allow a more efficient verification (see section 3.2); 11) the temporary result is stored; 12) the next encrypted function is called ...

bles a program to deliver a cleartext result to the untrusted host without having to contact the code owner.

Assuming a wide deployment of mobile codes makes it unlikely that expensive tamper-proof hardware be used: this implies that the TPH will be limited in terms of storage and computational capacity. Even though our solution for multi-step execution is based on the protection technique described in the Section 2, it has to be adapted to cope with the computation power limitations imposed by the TPH (look at Section 3.2). The use of a TPH has already been suggested for delegating the functionality of a trusted party in specific contexts as can be seen in host-assisted secret key [8] or public key [17] cryptography applications. [6] proposes to separate a program into several pieces but does not deal with encrypted functions.

## 3.1 Computational Model

A program can be modeled as a set of functions plus a control structure, which defines the sequencing of functions. As in the previous section, functions are implemented with circuits. The computation of each individual circuit  $c_i$  depends on a set of inputs *x* received from the host and from the memory of the TPH. As before, the protection of each circuit from the untrusted environment where it is evaluated is achieved through its encryption. The control structure is uploaded to the tamper-proof hardware to protect it. Based on this control structure, the TPH instructs the untrusted environment to execute one of the encrypted circuits  $c_i$ '. For each output of circuit  $c_i$ ', the TPH is able to verify the integrity of the result and to retrieve the cleartext result y in an efficient way. Each circuit  $c_i$  is encoded with a new algorithm  $E'_A$ .

A state of the computation can be maintained in the trusted TPH, in other words memory attacks need not be taken in consideration. It is mandatory that B receives a TPH trusted by A, which is not a very restrictive hypothesis. For instance, A could be a bank or an operator that provides a smart card to its client B, just like they already provide credit cards and SIM cards. A verification and decryption algorithm must be installed on the TPH via a secure channel, either before the TPH is distributed to clients or transmitted in encrypted form using a secret shared by A and her TPH.

Once the encrypted circuits  $(c'_1 \dots c'_m)$  are installed (Figure 5) on host *B*, the TPH is in charge of choosing which function has to be evaluated and of providing a part of the inputs  $(x_{TPH})$ , the other part being provided by *B*  $(x_B)$ . After each step (i.e. each encrypted function evaluation), the TPH deciphers and verifies the returned result (Figure 6). Note that a given function can be evaluated more than once with different inputs. When the TPH chooses the next encrypted function to execute  $(c_{i+n})$ , it provides input data  $(x_{TPH, i+n})$ . Those data are stored on the TPH.

## **3.2 Protection Scheme**

The algorithms devised in the protection scheme of Section 2 have to be adapted to the new scenario in which the TPH has less computational power than the party that it represents. The algorithm used for function encryption remains the same since this operation is performed by the code owner, but the error computation is modified in order to simplify the verification performed by the TPH. The new verification and decryption algorithms are respectively called  $V_{TPH}$  and  $D_{TPH}$ . In order to simplify the verification and decryption,  $x_B$  is transmitted to the TPH.

The integrity of execution relies on the difficulty of creating forged pairs (x, y') that pass the verification process  $(x_{TPH}$  being known). Using the same terminology as in the previous section, this probability can be defined as follows:

if  $y \neq c(x)$  then  $P(V_{TPH}(x, y') = Accept) < \delta$ x being  $(x_{TPH} | x_B)$ 

#### **Error Circuit**

As in the classical McEliece scheme, the function protection scheme of Section 2 introduced at most (and in our case, exactly) *t* errors into the encoded circuit: this represents the maximum number of correctable errors using the capacity of the code, since in the scheme, *A* did not know *B*'s input *x*. This value is now retrieved on the TPH that also possesses the error circuit z(x) and can entirely suppress the error without restraining to a specific correction capacity. It is thus possible to introduce much more weighted errors into the encrypted circuit.

The security parameter q, with  $0 < q \le n$ , indicates the maximum weight of the error introduced. Using a Goppa code [n=1024, k=524, t=101], this parameter might be as high as 1024 bits, meaning that all bits of a given output y' might be in error, instead of t=101 bits as in the scheme of Section 2. In the general case, the number of errors introduced will be smaller than this upper bound, yet higher than the correctable case. This considerably limits enumeration attacks for retrieving the error circuit.

Nonetheless, the error circuit size must remain reasonable to retain any advantage from executing c' on the untrusted host rather than c on the TPH. For the construction of the error circuit, a trade-off should be found between the highest possible number n of simple error

equations and a smaller number of more complex equations closer to a random error.

#### **Result Decryption**

In the new scheme, the decipherment is based on the inputs and outputs of the encrypted function evaluation. For each evaluation of circuit *c*', the TPH, which knows  $x_{TPH}$ , receives *y*' and  $x_B$ . The encrypted result can be written:  $y' = ySGP + z(x_{TPH}|x_B)$ . *S*, *G*, and *P* being known to the TPH, as well as the error circuit z(x), it is possible to first compute and remove the error pattern:

$$ySGP = y' + z(x_{TPH}|x_B)$$

Since matrix G is in systematic form (I | A), the GP encoding can be removed as follows:

$$ySG = yS(I|A) = (y' + z(x_{TPH}|x_B))P^{-1}$$
 (eq 1)

$$yS = ySI = \left[ (y' + z(x_{TPH} | x_B))P^{-1} \right]_k \qquad (eq \ 2)$$

where  $\lceil v \rceil_i$  is the vector formed by the first *i* bits of vector *v*.

The cleartext output *y* can finally be retrieved as follows:

$$y = \left\lceil (y' + z(x_{TPH} | x_B))P^{-1} \right\rceil_k \cdot S^{-1}$$

#### **Integrity Verification**

The verification algorithm is adapted to the new construction of the error circuit. Integrity of execution is ensured by controlling that all bits of the cleartext output are correct after having removed the supposed error pattern. Since the cleartext output y can be obtained by using only the first k bits of ySG, the remaining and redundant *n*-k bits are used to verify that the output computed by the untrusted host has not been tampered with.

From decryption *equation 1* (above), and using only the last n-k bits of ySG:

$$ySA = \left\lfloor (y' + z(x_{TPH} | x_B))P^{-1} \right\rfloor_{(n-k)}$$

where  $\lfloor v \rfloor_i$  is the vector formed by the last *i* bits of vector *v*.

Since ySA = (yS)A, it can be deduced from decryption *equation 2* that the TPH needs only verify that the following equation is satisfied:

$$\left\lfloor (y' + z(x_{TPH} | x_B))P^{-1} \right\rfloor_{(n-k)} = \left[ (y' + z(x_{TPH} | x_B))P^{-1} \right]_k \cdot A$$

## **3.3 Scheme Evaluation**

## **Confidentiality of Execution**

Evaluating the confidentiality relies on the same principles as in the previous section. Since it is now possible to introduce more weighted errors, the complexity of retrieving the initial circuit is increased in a ratio depending upon the chosen security parameter q.

A new problem is introduced by the multi-step execution concerning intermediate cleartext results. It sometimes happens that  $x_{TPH, i} = D_{TPH}(y_{i-n})$ , that is, *B* can observe the cleartext result of a previously computed function. The fact that the cleartext result may be given back to the untrusted environment is critical. With a sufficient number of pairs of cleartext inputs and outputs, the untrusted host would be able to interpolate circuit *c*. For more details, refer to the limitations section below.

#### **Integrity of Execution**

An enumeration attack amounts to obtaining a forged pair (x, y') acceptable for the verifier. Since the TPH can get access to the input in addition to the encrypted output of circuit evaluation, the verification is now performed using the actual error pattern and not the error weight as before. The probability of such an attack being successful is thus even smaller than in the scheme of Section 2. Like for confidentiality, the use of more weighted errors can even further increase the difficulty of breaking the integrity of execution.

Moreover, part of the input is provided by the TPH and cannot be modified by the untrusted host: this makes it possible to obtain the equivalent of a variable error pattern for the inputs restricted to  $x_B$ , the untrusted host inputs. In other words, even if the untrusted host *B* is able to determine the error pattern for a given  $x_{TPH}$ , this pattern will not be useful for another value of  $x_{TPH}$ . In practice,  $x_{TPH}$  will vary for nearly each computation of a given function throughout the lifetime of a program.

#### Limitations

As to the limitations of this approach, it is obvious that the algorithmic structure of the protected program is not hidden: the repeated execution of a function can be traced. Private Information Retrieval techniques (PIR) [15] and oblivious RAM models [20] that hide the sequence of accesses provide a sophisticated solution to this problem. Unfortunately, those works have shown that hiding access patterns is prohibitively expensive. This is the reason why our scheme addresses the protection of each function used by a program rather than the protection of its algorithmic structure.

The result of some encrypted function  $f_i$  can be used as the input to another function  $f_j$ . This means that a malicious host can sometimes observe the cleartext result of one of the encrypted functions that form the building blocks of a program. Depending on the function and on the number of times it is evaluated, it might be possible to obtain enough cleartext inputs and outputs to interpolate the function. In order to avoid this problem a scheme using enciphered inputs and outputs could be used but the performance penalty is important.

However, even if the confidentiality of execution is partly broken, the integrity is not attacked. Indeed, interpolating a function allows an attacker to compute all corresponding cleartext outputs *y*, but knowing *y* and *y*' is already not sufficient to break the McEliece cryptosystem.

#### Implementability

Any function with fixed-length inputs and outputs can be represented as a Boolean circuit and thus encrypted by our scheme. However, to have an efficient implementation, it is necessary to define a computation model fitting the requirement of this approach. The TPH and the untrusted host have to support two different computing models:

- An algorithmic logic similar to what can be found in smart cards.
- A functional model supporting a representation of Boolean circuits. It could be implemented as truth tables (memory) or as circuits (programmable logic).

## **4 Related Work**

This section presents other work related to the confidentiality or the integrity of execution. We also compare our solution with two other approaches, truth table encryption and gate-level encryption, that can be used to protect functions represented as Boolean circuits.

## 4.1 Confidentiality of Execution

Secure function evaluation is an instance of the more general problem of confidentiality of execution. Secure function evaluation has been addressed by many researchers ([41], [42], [19], [3], and [2], just to mention a few). Non-interactivity is an important requirement for mobile code, but the protocols addressing the circuit model need a round complexity dependent on the number of gates or depth of the circuit and are thus not well adapted to mobile code.

Sander and Tschudin [33], [32] defined what they called a function hiding scheme and focused on noninteractive protocols. In their framework, the privacy of f is assured by a encrypting transformation. The authors illustrated the concept with a method that allows computing with encrypted polynomials, based on the Goldwasser-Micali encryption scheme [18]. Sander and Tschudin took advantage of the homomorphic properties of the above encryption scheme to encrypt the coefficients of the polynomial, thus their technique does not hide the skeleton of the polynomial. Moreover, polynomials are not as expressive as Boolean circuits.

[36] presented a non-interactive solution for secure evaluation of circuits but which is restricted to log depth circuits (or  $NC^1$  circuits). Protocols were designed for processing NOT and OR gates in a private way. The restriction on the depth of the circuit comes from the increase of the output size by a constant factor when computing an OR gate.

In [14] and [1], more efficient techniques are presented, that combine encrypted circuits [42] and one round oblivious transfers. However, the circuit expansion is high with this technique and this expansion compromises the narrow advantage in performance of mobile code as shown in [22].

## 4.2 Integrity of Execution

Integrity of execution is the possibility for the circuit owner to verify the correctness of the execution of his circuit. This problem has been extensively studied for achieving reliability (see for example [12] for a survey) but security requirements taking into account possible malicious behavior from the execution environment were not considered.

Other solutions cope with the maliciousness of the execution environment. Yee [44] suggested the use of proof based techniques, in which the untrusted host has to forward a proof of the correctness of the execution together with the result. Complexity theory shows how to build proofs for NP-languages and recently how to build Probabilistic Checkable Proofs (PCP) [4], [5]. PCP proofs require checking only a subset of the proof in order to assure the correctness of a statement. However, this subset has to be randomly determined by the checker, so the problem of using PCP proofs in our non-interactive scenario is that the prover has to commit to the overall PCP proof. We refer the interested reader to [21] for a comprehensive survey of the work on proofs.

In [11], the authors presented an interesting model for mobile computing and a solution that overcomes the problem of using PCP proofs. The agent is modeled as a probabilistic Turing machine, and the set of all possible states of this machine constitutes a NP language. There exists a verification process for language membership, that is, it is possible to check if an obtained state belongs to the language. This scheme relies on the use of noninteractive Private Information Retrieval techniques to avoid the transmission of the overall PCP proof of the specified language, the randomly chosen queries from the checker being encrypted. Our second scheme allows us to "trace" in real-time an execution step-by-step, one step being a function evaluation, and ensuring that each step is performed in accordance with the program semantics. In our scheme, verifying an execution does not require verifying a complex trace.

# 4.3 Encrypted Boolean Circuit Approaches

Boolean circuits can be protected from confidentiality and integrity attacks using three different encryption techniques: circuit encryption (our approach from Section 2), truth table encryption, and gate-level encryption [36], [19].

#### **Circuit Encryption vs. Truth Table Encryption**

Evaluating a function with a truth table simply corresponds to choosing the right line of the table that corresponds to the inputs and contains the outputs of a circuit. A simple protection of this scheme is to encrypt line-byline each output of the truth table with a standard encryption algorithm. A new truth table with encrypted outputs is then obtained. In this approach, each result is pre-calculated.

The truth table outputs being encrypted line by line, the encrypted function it represents is by definition constructed randomly. Shannon showed that the size of almost every function with *l* inputs and one output is bigger than  $2^l/l$ . The size of the circuit implementing an encrypted truth table with *n* outputs can thus be assumed to be bigger than  $n \cdot 2^l/l$  gates. This size does not depend on the initial cleartext circuit but essentially on the number of inputs and can be bounded: any function with *l* inputs and one output can be computed by a circuit of size  $O(l \cdot 2^l)$  [40].

Our scheme modifies Boolean equations rather than outputs and, as shown in Section 2.3,  $Size_{c'} = Size_c + \alpha$ . It is possible to have  $Size_{c'} \approx Size_c$  under reasonable assumptions about the size of *c* compared with the size of the error circuit or the SGP multiplication circuit (in a modular implementation). In the worst case, when the cleartext circuit size  $Size_c$  is close to  $l \cdot 2^l$ , the size  $Size_{c'}$  of the resulting encrypted circuit is not better than the size of an equivalent encrypted truth table.

## **Circuit Encryption vs. Gate Level Encryption**

The gate-level encryption [36], [19] is a Computing with Encrypted Data scheme. Each gate of the circuit is replaced by a cryptographic module that use keys as inputs and outputs to represent *true* or *false* Boolean values. A function evaluation corresponds to cryptographic operations performed gate by gate. However, it is possible to observe the resulting construction and to deduce the initial circuit. This solution thus does not ensure confidentiality but only integrity. Valiant's universal circuit [37] makes it possible to see circuits as data. Thanks to it, it is possible to convert the Computing with Encrypted Data scheme into Computing with Encrypted Functions.

The main advantage of the gate-level encryption scheme is the linear impact of the encryption on the circuit size. Indeed, each gate of the initial circuit is replaced by one module and associated keys. When the universal circuit is used, the resulting size is  $O(d \cdot s \cdot log(s))$  modules, where s is the size of the initial circuit and d its depth. This size increase is small and only depends on the initial circuit.

This approach has drawbacks: it is necessary either to interact with the circuit owner for each gate evaluation or to use oblivious transfers to provide inputs. Moreover, the scheme allows only one evaluation of the circuit otherwise the integrity, and confidentiality in case of use of a universal circuit, cannot be ensured.

In comparison, our approach is similar to the truth table in that it is an encryption of the whole output that is performed instead of a bit-by-bit encryption of the output. This makes it possible to evaluate a function more than once. Bit-by-bit encryption yields too much information about the circuit structure to permit two consecutive evaluations: a new encrypted circuit has to be recomputed after each evaluation.

## **5** Conclusion

This paper presented basic building blocks for securing mobile code executed in a potentially hostile environment. It first described a scheme that can autonomously evaluate a Boolean circuit in a potentially malicious environment. This scheme ensures at the same time the integrity and confidentiality of evaluation of the circuit. The protection is derived from the McEliece data encryption scheme, thus allowing an efficient encryption, verification and decryption. The original circuit is encrypted into a new circuit, which can be executed by an untrusted environment although its result can only be decrypted by the circuit owner. This scheme can generate an encrypted circuit with a size close to that of the original circuit. All functions implementable with Boolean circuits can be protected using this scheme.

Any program can be implemented as a single circuit and thus be protected using this function protection scheme. In practice however, that approach is totally unrealistic because of the huge size of the circuit. The second part of this article introduces another protection scheme that deals with programs rather than functions. This scheme resorts to using a tamper-proof hardware, albeit with a limited capacity compared with the program processing needs. The tamper-proof hardware protects the scheduling of a set of encrypted functions executed directly in the untrusted environment. The tamper-proof hardware also performs the result decryption and verification, which were previously done by the code owner.

The practical deployment of the latter scheme may finally be questioned because of the lingering requirement for a tamper-proof hardware. However, few years ago, authentication had similar needs and now such hardware is in wide use for authentication purposes. We envision the use of cheap tamper-resistant hardware like slightly modified smart cards as a possible solution.

## References

- [1] J. Algesheimer, C. Cachin, J. Camenisch, and G. Karjoth. Cryptographic security for mobile code. In *Proc. of the IEEE Symposium on Security and Privacy*, May 2001.
- [2] Martín Abadi and Joan Feigenbaum. Secure circuit evaluation. *Journal of Cryptology*, 2(1):1–12, 1990.
- [3] Martín Abadi, Joan Feigenbaum, and Joe Kilian. On hiding information from an oracle. *Journal of Computer and System Sciences*, 39(1):21–50, August 1989.
- [4] Sanjeev Arora, Carsten Lund, Rajeev Motwani, Madhu Sudan, and Mario Szegedy. Proof verification and hardness of approximation problems. In *Proc. 33rd IEEE Foundations of Computer Science*, pages 14–23, October 1991.
- [5] Sanjeev Arora and Shmuel Safra. Probabilistic checking of proofs: A new characterization of NP. *Journal of the ACM*, 45(1):70–122, 1998.
- [6] D. Aucsmith. Tamper resistant software: an implementation. In Proc. International Workshop on Information Hiding, 1996. Cambridge, UK.
- [7] Thomas A. Berson. Failure of the McEliece public-key cryptosystem under message-resend and related-message attack. In Burton S. Kaliski Jr., editor, Advances in Cryptology—CRYPTO '97, volume 1294 of Lecture Notes in Computer Science, pages 213–220. Springer-Verlag, 17– 21 August 1997.
- [8] Matt Blaze, Joan Feigenbaum, and Moni Naor. A formal treatment of remotely keyed encryption. In Kaisa Nyberg, editor, *Advances in Crytology -EUROCRYPT '98*, Lecture Notes in Computer Science, pages 251–265, Finland, 1998. Springer-Verlag.
- [9] Manuel Blum and Sampath Kannan. Designing programs that check their work. In *Proceedings of* the Twenty First Annual ACM Symposium on Theory of Computing, pages 86–97, Seattle, Washington, 15–17 May 1989.
- [10] Matt Blaze. High-bandwidth encryption with lowbandwidth smartcards. In Dieter Grollman, editor, *Fast Software Encryption: Third International Workshop*, volume 1039 of *Lecture Notes in Computer Science*, pages 33–40, Cambridge, UK, 21–

23 February 1996. Springer-Verlag.

- [11] Ingrid Biehl, Bernd Meyer, and Susanne Wetzel. Ensuring the integrity of agent-based computations by short proofs. In Kurt Rothermel and Fritz Hohl, editors, *Proc. of the Second International Workshop, Mobile Agents 98*, pages 183–194, 1998. Springer-Verlag Lecture Notes in Computer Science No. 1477.
- [12] Manuel Blum and Hal Wasserman. Software reliability via run-time result-checking. *Journal of the ACM*, 44(6):826–849, November 1997.
- [13] Anne Canteaut. Attaques de Cryptosystèmes à Mots de Poids Faible et Construction de Fonctions t-Résilientes. PhD thesis, Université Paris VI, October 1996.
- [14] C. Cachin, J. Camenisch, J. Kilian, and Joy Muller. One-round secure computation and secure autonomous mobile agents. In *Proceedings of the* 27th International Colloquium on Automata, Languages and Programming-ICALP 2000, Geneva, July 2000.
- [15] B. Chor, O. Goldreich, E. Kushilevitz and M. Sudan, Private information retrieval, *Proceedings* of 36th IEEE Conference on the Foundations of Computer Science (FOCS), p. 41--50, 1995.
- [16] C. Collberg, C. Thomborson and, D. Low, A taxonomy of obfuscating transformations, Technical Report 148, Department of Computer Science, University of Auckland, 1996.
- [17] Joan Feigenbaum. Locally random reductions in interactive complexity theory. DIMACS Series in Discrete Mathematics and Theoretical Computer Science, 13:73–98, 1993.
- [18] Shafi Goldwasser and Silvio Micali. Probabilistic encryption. *Journal of Computer and System Sciences*, 28(2):270–299, April 1984.
- [19] Oded Goldreich, Silvio Micali, and Avi Wigderson. How to play any mental game or a completeness theorem for protocols with honest majority. In *Proceedings of the Nineteenth Annual ACM Symposium on Theory of Computing*, pages 218–229, New York City, 25–27 May 1987.
- [20] Oded Goldreich and Rafail Ostrovsky. Software protection and simulation on oblivious RAMs. *Journal of the ACM*, 43(3):431–473, May 1996.
- [21] Oded Goldreich. Modern Cryptography, Probabilistic Proofs and Pseudorandomness. Springer-Verlag, 1999.
- [22] Daniel Hagimont and Leila Ismail. A performance evaluation of the mobile agent paradigm. In *Proceedings of the Conference on Object-Oriented*

*Programming, Systems, Languages and Applications*, pages 306–313, Denver-USA, November 1999.

- [23] Sergio Loureiro and Refik Molva. Function hiding based on error correcting codes. In Manuel Blum and C. H. Lee, editors, *Proceedings of Cryptec'99* - *International Workshop on Cryptographic Techniques and Electronic Commerce*, pages 92–98. City University of Hong-Kong, July 1999.
- [24] Sergio Loureiro and Refik Molva. Privacy for Mobile Code. In *Proceedings of the Distributed Object Security Workshop* - OOPSLA'99, pages 37-42, Denver, November 1999.
- [25] Sergio Loureiro, Refik Molva, and Yves Roudier. Mobile code security. In Proceedings of ISY-PAR'2000, 4ème Ecole d'Informatique des Systèmes Parallèles et Répartis, Toulouse, France, February 2000.
- [26] Sergio Loureiro and Refik Molva. Mobile Code Protection with Smartcards. In 6th ECOOP Workshop on Mobile Object System. Cannes. France. June 2000.
- [27] R. J. McEliece. The theory of information and coding, *Encyclopedia of Mathematics and its Applications*, Vol. 3, Addison-Wesley, Reading, MA, 1977.
- [28] R. McEliece. A public-key cryptosystem based on algebraic coding theory. In *Jet Propulsion Lab. DSN Progress Report*, 1978.
- [29] Silvio Micali. CS Proofs (extended abstract). In IEEE Proceedings of Foundations on Computer Science, pages 436–453, 1994.
- [30] Joost Meijers and Johan van Tilburg. Extended majority voting and private-key algebraic-code encryptions. In Hideki Imai, Ronald L. Rivest, and Tsutomu Matsumoto, editors, Advances in Cryptology—ASIACRYPT '91, volume 739 of Lecture Notes in Computer Science, pages 288–298, Fujiyoshida, Japan, 11–14 November 1991. Springer-Verlag. Published 1993.
- [31] Nicolas Sendrier. Efficient generation of binary words of given weight. In Colin Boyd, editor, *Cryptography and Coding; proceedings of the 5th IMA conference*, number 1025 in Lecture Notes in Computer Science, pages 184–187. Springer-Verlag, 1995.

- [32] Tomas Sander and Christian Tschudin. On software protection via function hiding. In Proceedings of the Second Workshop on Information Hiding, Portland, Oregon, USA, April 1998.
- [33] Tomas Sander and Christian Tschudin. Towards mobile cryptography. In *Proceeding of the 1998 IEEE Symposium on Security and Privacy*, Oakland, California, May 1998.
- [34] Luis F. G. Sarmenta. Volunteer Computing. Ph.D. thesis. Dept. of Electrical Engineering and Computer Science, MIT, March 2001.
- [35] Hung-Min Sun. Improving the security of the McEliece public-key cryptosystem. In *Proceed*ings of Asiacrypt 98, pages 200–213, 1998.
- [36] Tomas Sander, Adam Young, and Moti Yung. Non-interactive cryptocomputing for NC1. In *Proceedings of the IEEE FOCS*, October 1999.
- [37] Leslie G. Valiant. Universal circuits (preliminary report). In Conference Record of the Eighth Annual ACM Symposium on Theory of Computing, pages 196-203, Hershey, Pennsylvania, 3-5 May 1976.
- [38] A. Valembois. Recognition of binary linear codes as vector-subspaces. In Workshop on Coding and Cryptography'99, Book of abstracts, pages 43–51, Paris, France, January 1999.
- [39] Johan van Tilburg. Security-Analysis of a Class of Cryptosystems Based on Linear Error-Correcting Codes. PhD thesis, Technische Universiteit Eindhoven, 1994.
- [40] Ingo Wegener. The Complexity of Boolean Functions. Eiley-Teubner, 1987.
- [41] A.C. Yao. Protocols for secure computations. In IEEE Symposium on Foundations of Computer Science 82, pages 160–164, Chicago, 1982.
- [42] A.C. Yao. How to generate and exchange secrets. In *IEEE Symposium on Foundations of Computer Science* 86, pages 162–167, Toronto, 1986.
- [43] Bennet Yee. Using Secure Coprocessors. Technical Report CMU-CS-94-149. School of Computer Science, Carnegie Mellon University. May 1994.
- [44] Bennet Yee. A sanctuary for mobile agents. Technical Report CS97-537, UC at San Diego, Dept. of Computer Science and Engineering, April 1997.