# THE USENIX ASSOCIATION FINANCIAL REPORT FOR 2004

## ELLIE YOUNG

ellie@usenix.org

The following information is provided as the annual report of the USENIX Association's finances. The accompanying statements have been reviewed by Michelle Suski, CPA, in accordance with Statements on Standards for Accounting and Review Services issued by the American Institute of Certified Public Accountants. Accompanying the statements are several charts that illustrate where your USENIX and SAGE membership dues go. The Association's complete financial statements for the fiscal year ended December 31, 2004, are available on request.

## FINANCIAL STATEMENT SUMMARY

USENIX continues to be a healthy organization. In 2003 and 2004, we managed to have a modest increase in our net assets, which enabled us to replenish the Reserve Fund. At the beginning of the 2004 fiscal year, USENIX produced a balanced budget. However, we incurred a slight deficit of \$74K in operations, which was mainly due to lower than projected attendance at the USENIX Annual Technical Conference. This was largely offset by the fourthquarter performance of the Reserve Fund. USENIX ended the

year with an increase in net assets of \$218K.

# USENIX MEMBERSHIP DUES AND EXPENSES

USENIX averaged 5,700 members in 2004, an 11% drop from the previous year. Of these, half opted for SAGE membership as well.

Chart 1 shows the total USENIX membership dues revenue (\$632K) for 2004, divided into membership types. Chart 2 presents how those dues were spent. Note that all costs for producing conferences, including staff, marketing, and sales and exhibits, are covered by revenue generated by the conferences.

### OTHER USENIX PROGRAMS

Chart 3 describes how the money allocated to student and outreach programs and standards activities (\$200K) was spent in 2004. Chart 4 shows how the USENIX administrative expenses were allocated. (The category "Misc." covers such items as legal fees, elections, renewals, taxes, licenses, and bank charges.)

## SAGE

Chart 5 shows SAGE revenue sources for 2004 (primarily membership dues of \$145K and the \$114K revenue share from its sponsorship of the LISA conference). Chart 6 shows all SAGE expenses (a total of \$226K).

## USENIX ASSOCIATION STATEMENTS OF FINANCIAL POSITION As of December 31, 2004 and 2003

## USENIX ASSOCIATION STATEMENTS OF ACTIVITIES For the Years Ended December 31, 2004 and 2003

				2004	2003
			REVENUES		
ASSETS	2004	2003		\$ 3.264.893 \$	3,049,096
			Conference & workshop revenue	\$ 3,264,693 \$ 632,252	649.079
Current Assets			Membership dues	8,825	13,524
Cash & cash equivalents	\$ 849,131		Product sales		
Receivables	86,417	91,265	SAGE dues & other revenue	145,673	136,119
Prepaid expenses	53,316	24,409	SAGE Certification	0	1,200
Inventory	10,829	16,519			
Total current assets	999,693	837,691	Total revenues	4,051,643	3,849,018
have also a dead followed by	5 005 704	4 040 050	OPERATING EXPENSES		
Investments at fair market value	5,205,701	4,916,653	• · · · · · · · · · · · · · · · · · · ·		
			Conferences & Workshops	2,704,759	2,577,839
Property and Equipment			Membership; login:	428,755	470,772
Office furniture and equipment	464,569	444,540	Projects & GoodWorks	229,239	148,854
Less: accumulated depreciation	(380,152)	(321,667)	SAGE	208,757	242,773
			SAGE Certification	0	6,878
Net property and equipment	84,417	122,873	Management and General	441,554	406,727
			Fund Raising	112,885	110,840
Other assets	328,014	302,785			
		<del></del>	Total operating expenses	4,125,949	3,964,682
			Net operating surplus/(deficit)	(74,306)	(115,664)
	\$ 6,617,825	\$ 6,180,002	Net operating surplus/(deficit)	(74,500)	(110,004)
	Ψ 0,017,020	Ψ 0,100,002	MON ODEDATING ACTIVITY		
			NON-OPERATING ACTIVITY		
			Donations	50	100
			Interest & dividend income	161,436	170,155
			Gains & losses on marketable securities	199,495	461,758
LIABILITIES AND NET ASSETS			Investment fees & other	(68,661)	(59,653)
Liabilities				000.000	F70 000
Accrued expenses	\$ 312,556	\$ 108,036	Net investment income & non-operating expense	292,320	572,360
Deferred Revenue	3.060	13,000			
			Increase/(decrease) in net assets	218,014	456,696
Total liabilities	315,616	121,036			
			Net assets, beginning of year	5,756,181_	5,299,485
Long-term Liabilities	328,014	302,785			
			Net assets, end of year	\$ <u>5,974,195</u>	5,756,181
Net Assets					
Temporarily Restricted Assets					
Unrestricted Net Assets	5,974,195	5,756,181			
Net Assets	5,974,195	5,756,181			
	\$ 6,617,825	\$ 6,180,002			

USENIX ASSOCIATION STATEMENT OF FUNCTIONAL EXPENSES For the Years Ended December 31, 2004 and 2003

_	-	erences and kshops	Programs Membersh	Prog and Good	ident grams, Works Projects	SAGE	Sage Certifica	tion	Total	anagemen t and general	Fund Raising	Total Support		004 otal	2003 Total
Operating Expenses															
Conference & workshop-direct	*	\$	1,855,355	\$	\$		\$	\$	1,855,355\$\$		\$	\$ 0	\$ 1,	855,355\$	1,631,705
Personnel and related benefits	:														
Salaries		509	9,536	121,306	1	7,128	114,140		762,110	210,831	75,182	286,013	1	,048,123	1,150,706
Payroll taxes			49,385	11,757		1,660	11,063		73,865	20,434	7,287	27,721	0 1	01,586	82,928
Employee benefits		1	01,554	24,177		3,414	22,749		151,893	42,020	14,984	57,004	0 2	08,898	215,345
Membership/proceedings				8,254					8,254			0		8,254	7,370
Membership/login:				164,866					164,866			(		164,866	187,520
Membership/e-learning									0			0		0	0
SAGE expenses *						39	,630		39,630			C		39,630	68,839
SAGE Certification expenses	*								0			0		0	6,878
Student programs, Good															
. Works, and projects				2	200,083				200,083			(		200,083	108,019
General and administrative	*		188,929	98,39	94	6,954	21,176		315,463	168,269	15,432	183,701		499,154	505,372
\$		2,704,7	59 \$	428,755 \$	229,	239 \$	208,757 \$	_	3,5071,\$509\$	441,554	\$ 112,88	5 5\$54,439	\$ 4,	125,949	3,964,682

;LOGIN: OCTOBER 2005 USENIX NOTES

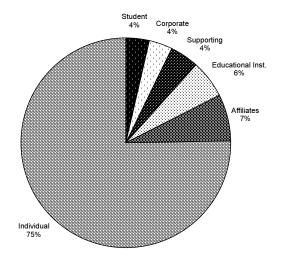
51

## Chart 2: Where Your 2004 Membership Dues Went

#### USENIX ASSOCIATION STATEMENTS OF CASH FLOWS For the Years Ended December 31, 2004 and 2003

	2004	2003					
CASH FLOWS FROM OPERATING ACTIVITIES							
Change in net assets	218,014 \$	456,696					
Adjustments to reconcile increase in net assets to net cash provided by/(used for) operating activities:							
Depreciation Net investment income designated for long-term purposes Realized & unrealized gains on investments Dectr/(Incr) in receivables Dectr/(Incr) in inventory Dectr/(Incr) in prepaid expense Incr/(Decr) in accrued expenses Incr/(Decr) in deferred revenue  Total adjustments	58,485 (89,553) (199,495) 4,848 5,690 (28,907) 204,520 (9,940) (54,352)	64,728 (108,132) (461,758) (46,346) 5,526 3,415 (247,533) 610 (789,490)					
Net cash provided by operating activities	163,662	(332,794)					
CASH FLOWS PROVIDED BY/(USED FOR) INVESTING ACTIVITIES:							
Purchase of investments Sale of investments Withdrawals from reserve fund Purchase of property & equipment	(2,832,308) 2,832,308 (20,029)	(3,730,254) 3,730,254 (11,002)					
Net cash used for investing activities	(20,029)	(11,002)					
Net change in cash & equivalents	143,633	(343,796)					
Cash & equivalents, beginning of year	705,498	1,049,294					
Cash & equivalents, end of year	\$ 849,131	705,498					

Chart 1: USENIX Member Revenue Sources 2004



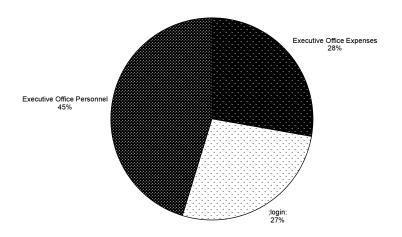


Chart 3: Student & Outreach Program Expenses 2004

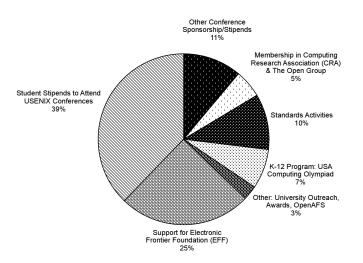


Chart 4: USENIX Administrative Expenses 2004

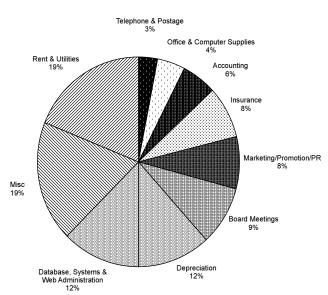
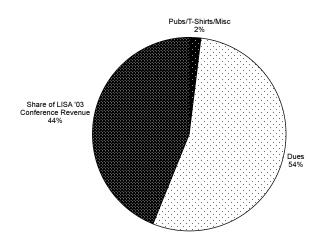
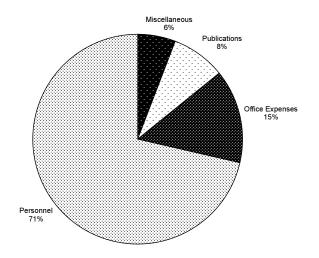


Chart 5: SAGE Revenue Sources 2004

Chart 6: SAGE Expenses 2004





53

## **NEW!**

# ;login: Surveys

# **To Help Us Meet Your Needs**

*;login:* is the benefit you, the members of USENIX, have rated most highly. Please help us make this magazine even better.

Every issue of *;login:* online now offers a brief survey, for you to provide feedback on the articles in *;login:* . Have ideas about authors we should—or shouldn't—include, or topics you'd like to see covered? Let us know. See

http://www.usenix.org/publications/login/2005-10/ or go directly to the survey at

https://db.usenix.org/cgi-bin/loginpolls/oct05login/survey.cgi

;LOGIN: OCTOBER 2005 USENIX NOTES



# Attention, Members: Are You Getting the Most Out of Your Membership?

## Become an active member of the Association. This is your community: get involved!

We are proud of our 30-year history of offering services to the advanced computing systems community. The support and participation of our members make us able to offer some of the most highly respected conferences and publications in the industry.

We have recently added the benefit of a Jobs Board for all members, as well as additional benefits for our Educational, Corporate, and Supporting members. We encourage you either to upgrade your membership or to talk to your employer about an institutional membership with USENIX.

In addition to the great benefits you already enjoy, we are offering these new benefits:

## STANDARD MEMBERSHIPS: INDIVIDUAL (\$115 PER YEAR) AND STUDENT (\$40 PER YEAR)

• The USENIX Jobs Board: Looking for a new job? USENIX members have direct access to offerings from top-notch potential employers. For information on how to post, see http://www.usenix.org/jobs/.

## **EDUCATIONAL MEMBERSHIP (\$250 PER YEAR)**

- The USENIX Jobs Board (see above)
- Up to two additional copies of ;login: per issue (email office@usenix.org with your request)

## CORPORATE MEMBERSHIP (\$460 PER YEAR)

- The USENIX Jobs Board (see above)
- Up to four additional copies of ;login: per issue (email office@usenix.org with your request)
- Up to five conference registrations at the USENIX member price for your staff (email conference@usenix.org for a discount code to use in registering)
- Your company name listed on our Corporate Members Web page, http://www.usenix.org/membership/corporate.html.

## SUPPORTING MEMBERSHIP (\$2500 PER YEAR)

- The USENIX Jobs Board (see above)
- Up to four additional copies of ;login: per issue (email office@usenix.org with your request)
- Tarballs of any USENIX conference Proceedings from the year *before* your membership term begins (email office@usenix.org with your request)

For a full listing of all benefits or to join online, please see http://www.usenix.org/membership.