We Crashed, Now What?

Cristiano Giuffrida Lorenzo Cavallaro Andrew S. Tanenbaum



6th USENIX Workshop on Hot Topics in System Dependability October 3, 2010, Vancouver, BC, Canada



A problem has been detected and windows has been shut down to prevent damage to your computer.

DRIVER_IRQL_NOT_LESS_OR_EQUAL

If this is the first time you've seen this Stop error screen, restart your computer, If this screen appears again, follow these steps:

Check to make sure any new hardware or software is properly installed. If this is a new installation, ask your hardware or software manufacturer for any Windows updates you might need.

If problems continue, disable or remove any newly installed hardware or software. Disable BIOS memory options such as caching or shadowing. If you need to use Safe Mode to remove or disable components, restart your computer, press F8 to select Advanced Startup Options, and then select Safe Mode.

Technical information:

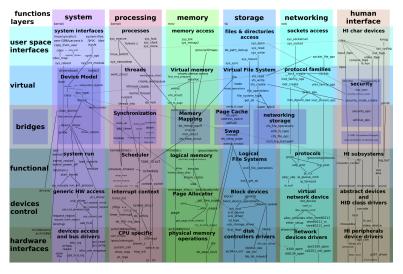
*** STOP: 0x00000001 (0x000000C,0x00000002,0x00000000,0xF86B5A89)

*** qv3.sys - Address F86B5A89 base at F86B5000, Datestamp 3dd991eb

Beginning dump of physical memory Physical memory dump complete. Contact your system administrator or technical support group for further

contact your system administrator or technical support group for further assistance.

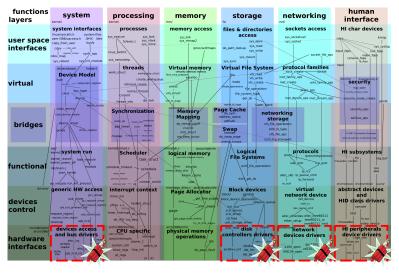
OS Dependability Threats





We Crashed, Now What?

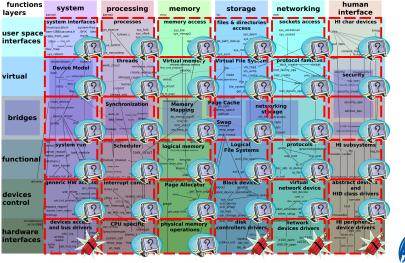
OS Dependability Threats





We Crashed, Now What?

OS Dependability Threats





We Crashed, Now What?

Are Core Components Safe?



We Crashed, Now What?

"We're getting bloated and huge.



We Crashed, Now What?

"We're getting bloated and huge. Yes, it's a problem.



"We're getting bloated and huge. Yes, it's a problem. [...] I'd like to say we have a plan."



"We're getting bloated and huge. Yes, it's a problem. [...] I'd like to say we have a plan."

Linus Torvalds on the Linux kernel, 2009



- Rapid evolution and huge size cause more bugs
- * Crash recovery solution with smaller TCB needed
- Whole-OS crash recovery



- * Rapid evolution and huge size cause more bugs
- * Crash recovery solution with smaller TCB needed
- Whole-OS crash recovery

How?



- Rapid evolution and huge size cause more bugs
- Crash recovery solution with smaller TCB needed
- Whole-OS crash recovery

How?

1. Extend existing work on isolated subsystems to the entire OS



- Rapid evolution and huge size cause more bugs
- Crash recovery solution with smaller TCB needed
- Whole-OS crash recovery

How?

- 1. Extend existing work on isolated subsystems to the entire OS
- 2. Design a new high-coverage crash recovery infrastructure



- Work on extensions and drivers
 - * e.g., Safedrive, Nooks, Minix 3
- Filesystems
 - * e.g., Membrane
- * Assume isolated untrusted parties with well-defined interfaces
- * Several recoverer-recoveree pairs to scale to the entire OS
 - * Complex and hard-to-maintain recovery infrastructure
- High exposure of the recovery code to the programmer



Isolated Subsystems $\stackrel{?}{\leadsto}$ Entire OS

Work on extensions and drivers



High exposure of the recovery code to the programmer



Shadow kernel vs Pure instrumentation e.g., Otherworld e.g., Recovery Domains



We Crashed, Now What?

Shadow kernel vs Pure instrumentation e.g., Otherworld e.g., Recovery Domains

 Best-effort (weak failure model)



We Crashed, Now What?

Shadow kernel vs Pure instrumentation e.g., Otherworld e.g., Recovery Domains


 Best-effort (weak failure model) Heavyweight

 (high complexity)
 (poor performance)
 (poor scalability)





We Crashed, Now What?



High coverage



We Crashed, Now What?



Low complexity



We Crashed, Now What?



Reasonable performance and scalability



We Crashed, Now What?



Good maintainability



We Crashed, Now What?



Address the many challenges of the crash recovery problem



We Crashed, Now What?

Crash detection

- Detect crashes proactively or reactively
- Isolate crashes so they do not disrupt the recovery process



We Crashed, Now What?

Crash detection

- Detect crashes proactively or reactively
- Isolate crashes so they do not disrupt the recovery process

State transfer

- Create a new execution context to restart execution
- * Transfer the state from the old execution context



Crash detection

- Detect crashes proactively or reactively
- Isolate crashes so they do not disrupt the recovery process

State transfer

- Create a new execution context to restart execution
- Transfer the state from the old execution context

State consistency

- Restore a stable and consistent state in the new context
- Allow for deterministic execution upon restart

State dependency tracking

- Preserve state dependencies among different contexts
- Allow for a globally coherent state upon restart



We Crashed, Now What?

State dependency tracking

- Preserve state dependencies among different contexts
- Allow for a globally coherent state upon restart

State corruption

- Detect arbitrary data corruption
- Attempt to recover from arbitrary data corruption



State dependency tracking

- Preserve state dependencies among different contexts
- Allow for a globally coherent state upon restart

State corruption

- Detect arbitrary data corruption
- Attempt to recover from arbitrary data corruption

Restart

- Determine a safe execution point to resume operation
- Attempt to avoid further crashes

Combine OS design and lightweight instumentation



We Crashed, Now What?

Combine OS design and lightweight instumentation

OS Design

- Reduce complexity at recovery time
- * Good performance and scalability



Combine OS design and lightweight instumentation

OS Design

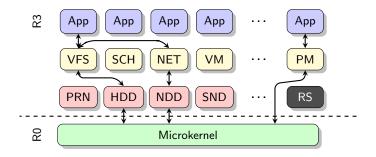
- Reduce complexity at recovery time
- * Good performance and scalability

Lightweight Compiler-based Instrumentation

- * High coverage and component-agnostic recovery
- * Good maintainability and evolvability



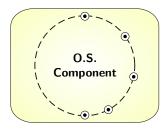
OS Architecture



- * We break down the OS into several userspace components
- Multiserver microkernel architecture based on message-passing

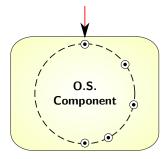


The Programming Model



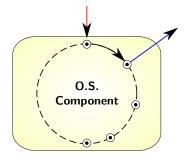
We rely on an event-driven model





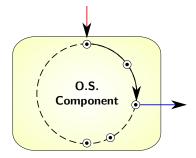
Events trigger execution of the task loop





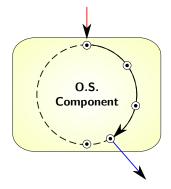
Idempotent messages possible within the task loop





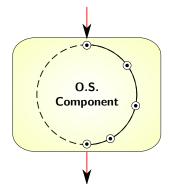
Idempotent messages possible within the task loop





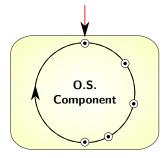
Idempotent messages possible within the task loop






Push non-idempotent messages to the end





Back to the top of the loop!





Pending interactions are remembered in the state



- Identify state of data and state of execution
- * Both well-defined and consistent at the top of the task loop
- The top of the loop is a local stable state point
- Global state consistency by design

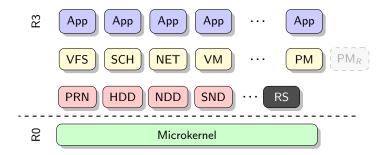


- The task loop is the recovery window
- Lightweight instrumentation to track local state changes
- Used by the recovery code to revert to the last stable state
- Different strategies possible

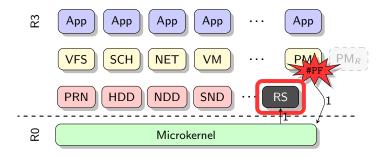


- Maintain shadow state regions
- Track dynamic memory allocations
- Track changes on state objects
- Use alias analysis to detect changes at the object granularity
- Automatically commit changes at the end of the task loop (i.e., it synchronizes shadow and main state regions)



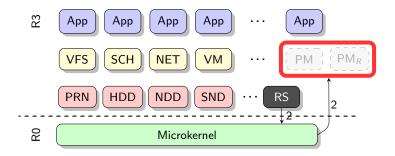






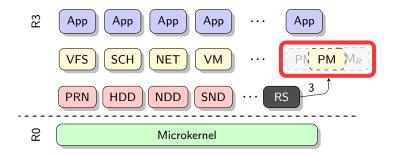
An OS component crashes: the system manager detects the crash and initiates recovery (the microkernel actually signals the system manager)






The system manager selects a new replica and tells the microkernel (virtual ids make transparent recovery possible!)





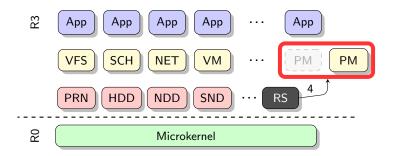
The system manager yields control to the new replica for state transfer... (libary-based recovery code starts executing...)





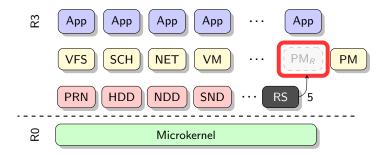
... the component is brought back to the last stable state and resumes operation (shadow and main state regions are synced!)





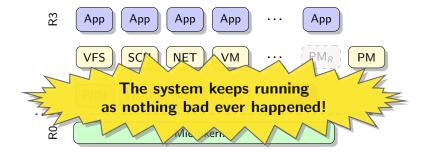
The system manager cleans up the dead replica (the new replica may even be involved in the process!)





The system manager spawns a new replica (if needed) (per-component recovery policies apply)





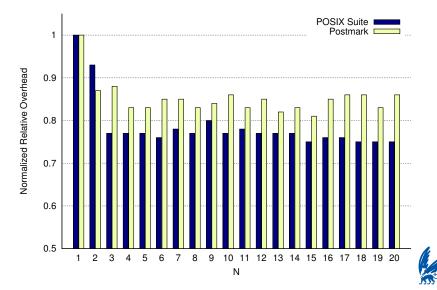
The system manager spawns a new replica (if needed) (per-component recovery policies apply)



- * Restructured OS processes to fit our event-driven model
- Instrumentation implemented as a series of LLVM passes
- Successfully recovered even the most critical components
- Early experiments confirmed key properties of our design



Scalability Properties





- * A new high-coverage approach to OS crash recovery
- Combines OS design and compiler-based instrumentation
- * Low complexity, good performance, scalability, maintainability
- No heavy burden for the OS programmer
- Addresses many of the crash recovery challenges efficiently



- * Finer-grained instrumentation to track the state
- * Realistic fault injection scenarios
- Experiment and evaluate restart strategies
- Recover from state corruption
- Per-component recovery policies



We Crashed, Now What?



Thank you! Any questions?

Cristiano Giuffrida, Lorenzo Cavallaro, Andy Tanenbaum {giuffrida,sullivan,ast}@cs.vu.nl



Vrije Universiteit Amsterdam