XOS-SSH: A Lightweight User-Centric Tool to Support Remote Execution in Virtual Organizations

An Qin Haiyan Yu Chengchun Shu Bing Xu Institute of Computing Technology, Chinese Academy of Sciences Beijing, China {qinan, shuchengchun, xubing}@software.ict.ac.cn yuhaiyan@ict.ac.cn

Abstract

Large-scale virtual organizations (VOs) often comprise resource providers from different administrative domains, each probably with a specific security model. Grids try to solve this problem by providing a new security infrastructure featured with single-sign on (SSO). However, the usability of Grids is often impaired by the complexity of configuring and maintaining the new security infrastructure as well as adapting to new interfaces of security enabled services. The co-existing of different Grid platforms and SSO solutions among resource providers makes this situation even worse. In this paper, we present XOS-SSH, a lightweight user-centric tool to support remote execution of jobs among heterogeneous nodes of VOs. XOS-SSH is a modified version of the widely used OpenSSH tool based on several OS-level VO support mechanisms developed in XtreemOS project [23]. XOS-SSH adopts a pluggable framework that is capable of supporting different authentication schemes and making them transparent to shell users. The performance evaluation of XOS-SSH around NAS Parallel Benchmarks (NPB) shows that our current implementation incurs trivial overhead comparing to the unmodified one.

1 Introduction

Virtual Organizations(VOs) have generated increasing attention from both research and industry communities for that they support augmented and cost-effective resource sharing among geographically distributed service providers (SPs). The foremost issue of building VOs is the integration of different security models adopted by different administrative domains in order to provide a unified and seamless access to users. This issue needs to be addressed in a scalable way without compromising on usability and flexibility.

Grids [18] try to solve the cross-domain security issue

by providing new security infrastructures featured with single sign on (SSO) [25]. As a de-factor standard, Grid Security Infrastructure (GSI) [12] enables SSO access of nodes by introducing proxy certificates and delegation [30]. However, domain administrators and end users are often frustrated by the complexity of configuring and maintaining a new security infrastructure. From our experiences on deploying Grid software on China National Grid [7], there are several reasons hindering the promotion of Grid software in a production testbed:

- Grid software is generally provided as a heavy software stack which consists of many tightly coupled components, and any mis-configured one of them could stop the working of the whole software. Our survey shows that it generally takes three or four days for a professional engineer to make Grid software work smoothly, whereas deploying packages of current Linux distributions only takes minutes for unpacking and installation.
- Both administrators and end users need to maintain a new set of security data (e.g. credentials, mapping files) together with existing ones managed by traditional security frameworks such as NIS/YP [29], kerberos [28] and LDAP [13]. A typical example is that a new Grid user needs to be enrolled in gridmap files of each node besides the allocation of local accounts in each node. Another example is that proxy certificates need to be renewed periodically for long running jobs. Such additional effort could be partially saved by developing automatic routine services while at the risk of exposing new security holes.
- For HPC developers and end users, security-enabled Grid services nowadays exhibit new access interfaces to them which generally beyond the knowledge and skill of them. For example, programming with Grid services with WS-Security [26] is a non-

trivial task for traditional Fortran developers. The user survey of NSF cyberinfrastructre [3] shows that only 18% of TeraGrid users have experienced with Grid tools in 2005, and 10% of users have used grid tools in production runs in 2006, while another interesting result is that scp is the most popular data management tool (up to 52% of users). Comparing to daily used Linux utilities to launch processes, the job execution on Grid nodes is generally a very complex workflow due to the layered security infrastructure working behind.

In large-scale VOs, the co-existing of different Grid platforms, such as Globus [18], Glite [22], Unicore [15] and OMII [4], together with several SSO solutions like Shibboleth [16] and Liberty alliance [2], make the VO-level resource sharing more complicate than ever. The problem of Grid interoperability has been proposed for several years whereas there are no simple solution for it due to the fact of lacking common accepted standards.

In this paper, we present XOS-SSH, a lightweight user-centric tool to support remote execution of jobs among heterogeneous nodes of VOs. XOS-SSH is a modified version of the widely used OpenSSH tool. It is based on several OS-level VO support mechanisms developed in XtreemOS project [23]. XOS-SSH adopts a pluggable framework that is capable of supporting different authentication schemes and making them transparent to shell users. The performance evaluation of XOS-SSH around NPB [10] benchmarks shows that our current implementation incurs trivial overhead comparing to the unmodified one.

The rest of the paper is organized as follows: we first analyze related technologies in section 2 and identify several key challenges in our design in section 3. Then, we address the detailed design issues in section 4 and carry out performance evaluations in section 5. Finally, we discuss related work in section 6 and conclude the paper in section 7.

2 Background

In this section, we present related techniques that motivate us to implement a lightweight remote execution tool for end users, which could deal with security challenges in consuming resources from several heterogeneous domains in a VO.

2.1 XtreemOS and VOs

XtreemOS [23] is a European project that aims to design, implement, evaluate and distribute an open source operating system, which supports Grid applications and runs on a range of platforms, from clusters to mobile devices. The goal is to provide an abstract interface to local resources, as a traditional OS does for a single computer. XtreemOS is based on the existing Linux OS. A set of system services, extending those found in Linux, provide users with the capabilities associated with Grid middleware. This native support means that XtreemOS will significantly ease the management and use of VOs without compromising on efficiency, flexibility, and backward compatibility. From the perspective of end users, they do not need to learn new interfaces and tools to use VOs as most tools will expose the standard UNIX commands familiar to users. Also, applications will not need to be re-factored to run on VOs as most XtreemOS APIs are POSIX-compliant. As part of the XtreemOS work, a ssh-based remote execution tool is developed to facilitate end users to launch jobs and move data among nodes of a VO, which aims to overcome many of the barriers to the use of VOs.

2.2 OS-level plug-in frameworks

In Linux/Unix-like distributions, Operating System (OS) is equipped with some pluggable frameworks and interfaces, which can be exploited by developers to customize OS behaviors. With these pluggable frameworks, customized modules can be manually plugged into system and interact with system software via standard interfaces, without any modification of OS codes. In XtreemOS, Pluggable Authentication Module (PAM) and Name Service Switch (NSS) are leveraged to insert VO support functionalities into OS [23].

PAM, originally proposed by sun, is now widely used in Linux/Unix-like distributions. Its pluggable framework enables system administrators to choose authentication scheme for specific applications [27]. In largescale VOs, SPs may belong to different domains which adopt different authentication schemes and security protocols. Specific PAM modules developed for each authentication model could be used by SPs without affecting applications. In addition, PAM modules could also be used to perform authorization and resource usage enforcement.

NSS is also a pluggable framework for name resolving of Linux system objects such as users, groups and hosts. In NSS, query against traditional Unix file-based information stores (e.g. /etc/passwd and /etc/group) could be substituted with querying other databases such as NIS+, LDAP and customized NSS modules [6] [31]. NSS APIs are standard libc calls and NSS modules could be configured outside the application (e.g. in /etc/nsswitch.conf). With NSS, customized modules can be developed to process user related information (such as resolving Distinguished Name of a Grid user to a local account) while making this transparent to

2.3 OpenSSH-based modification

In our design, we modify OpenSSH [5] to support secure communication among nodes with different security models. Modification based on OpenSSH could benefit from several aspects.

Firstly, OpenSSH is a standard component in Linux/Unix distributions nowadays. It is extensively used by end users for secure login and data transmission (e.g. scp, sftp) among local and remote nodes. Many projects adopt it as a standard secure channel for communication. For example, parallel applications built upon MPI depend on OpenSSH to launch processes on trusted nodes. Extending OpenSSH to support VOs could greatly improve the usability for end users and provide transparency to traditional parallel applications.

Secondly, OpenSSH is featured with an extensible code skeleton which allows new authentication methods to be added into current OpenSSH without affecting its original functionalities. The extended OpenSSH can turn back to the original authentication method if customized extensions fail. Also, system administrators could determine whether the extensions are enabled.

Lastly, the latest OpenSSH release was implemented as a PAM-aware application [27], which means that it could be configured to use customized PAM modules to do authentication against VO users.

3 Challenges

Several challenges still remain when developing a secure remote execution tool among heterogeneous nodes in a VO.

The first challenge is the design of an efficient protocol to support multiple authentication models. In a large-scale networked environment, the communication channel between heterogeneous nodes needs to securely carry sufficient information to prove users' identities and attributes. The protocol of data transmission is to be designed as flexible as possible to accommodate multiple authenticate models while keeping the packet size small, as redundant data could reduce the efficiency of authentication processing codes.

The second is the support of multiple authentication models at server-side. Additional work needs to be done to make OpenSSH work seamlessly with PAM and NSS modules. Various client credentials need to be securely passed from client-side to server-side and then to PAM modules. As PAM framework allows multiple modules to work together for a PAM-aware application, there should be a negotiation process to determine which set of PAM modules are put into action for a specific authentication model.

The third is the scalable support for large amount of VO users. This scalability issue lies in two aspects: a) simultaneous accessing of the same SP node by numerous VO users needs to be differentiated and isolated; b) the management of user accounts in a node needs to be performed in a scalable manner without compromising on security in terms of access control and accounting. Traditionally, system administrator may allocate a local account for each VO user in each SP node to guarantee the isolation among them. However, this could be a nightmare for administrators when there are large amount of users in VOs, in which memberships of users and access rules of nodes are dynamically changing. To achieve a scalable node-level VO support, it is natural to allow VO users to access nodes without pre-allocation of local accounts.

4 Design and Implementation

In this section, we will present our design in details. We introduce the overall architecture first, then we explain in details how we address challenges mentioned above.

4.1 Overview

The overall architecture upon which current XOS-SSH works is shown in Figure 1 [14]. A VO user obtains an X.509 certificate from a Certificate Authority (e.g. from the Credential Distribution Authority (CDA)[32] or from Globus SimpleCA [12]) and presents it to a PAM-aware application running in a VO node. This PAM-aware application checks XOS-Cert for validity and whether the requested account already exists. Valid XOS-Certs will be stored for each user (via Kernel Key Retention Service [1], etc.) for further checking by local or remote services. For a VO user who has been granted access but with no corresponding local account, an Account Mapping Service (AMS) maps the user's identity to a dynamically created virtual account in local nodes (discussed later). After the VO user is authenticated, the mapping information of VO-level users and groups could be obtained by the NSS extensions via standard libc calls. The AMS guarantees that only authorized processes can obtain this information.

As a PAM-aware application, OpenSSH is extended to use the newly developed PAM and NSS modules. It is worth to mention that the current architecture is not bundled with a specific security model (i.e. not limited in fitting with default VO model of XtreemOS).

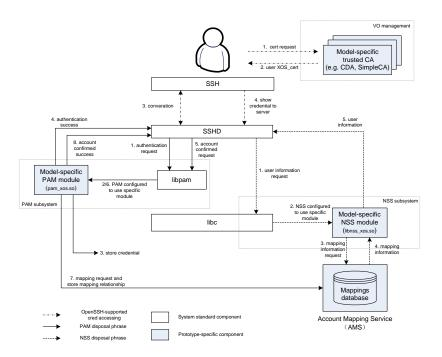
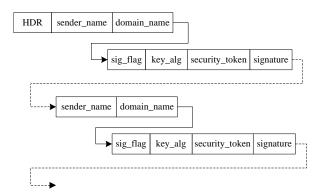
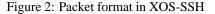


Figure 1: Overall architecture

4.2 Protocol

Currently, standard OpenSSH does not support authentication methods based upon X509-based certificate. XOS-SSH extends OpenSSH by introducing a customized packet format and communication protocol. The packet format is illustrated as Figure 2. A packet is composed of SSH header (HDR) followed by a series of segments, each of which representing a user credential within a specific authentication model. Data fields of each segment are explained as follows.





• sender_name: The name of the sender (e.g. DN or usernmae), which is to be checked with security token by sever-side.

- domain_name: The field is holding the information to tell server-side which category of authentication models the user certificate is belonged to, so that PAM can choose corresponding module for certificate verification.
- security_token: security related data to prove the user's identity and attributes (e.g. password, proxy certificate, attribute certificate, etc.).
- sig_flag, key_alg and signature: Each segment is attached with a signature which is signed with sender's private key. The key_alg denotes the signature algorithm and the sig_flag is marked with whether the segment is signed.

The length of each segment is variable because not all fields are necessary in some authentication models. (e.g. only uid/pwd in MyProxy [20]).

Although OpenSSH encrypts communication data, it only guarantees that data are from the right peer rather than the right user. Malicious users may capture other users' credentials and then send them to SP nodes from legal hosts. The server is not aware of this potential attack if nothing is done to detect the attacker. Hence, packets need to be signed with the user's private key if possible. Taking the GSI model for example, the customized protocol requires the client machine to pack user's DN and proxy into the same segment, and then signs the segment with user's private key before transmission. In server-side, public key would be fetched from received proxy to verify the segment's signature. And such the received user's DN could be verified. PAM module plugged into server-side will do further checking of whether the user is allowed to access local node.

4.3 Pluggable modules for specific authentication models

As mentioned above, pluggable modules are utilized to cope with heterogeneity of authentication models. The key issue is to specify interaction agreement between PAM and SSH server. In our implementation, modelspecific PAM conversation handlers are developed to pass identity information from SSH server to PAM modules. The interaction agreement defined in a handler is specific to a given authentication model. Each module has its own handler to get information from a PAM-aware application. SSH server can be configured to use a chain of several PAM modules. Each PAM module in the chain first obtains domain information from a packet (defined in domain_name), and determine whether it is suitable to process subsequent user credential. If a PAM module takes charge of credential processing, the rest part of the packet will be passed to its conversation handler. Generally, each PAM module only processes those credentials matching a given authentication model. It is also possible that several PAM modules matches with the same authentication model, where the priority of processing is defined in the chain.

Currently, two specific PAM modules have been developed. One is pam_xos.so for security model of XtreemOS [32][33], and the other is pam_gsi.so for GSI model. The third one for MyProxy is ongoing. The pam_xos.so is developed to authenticate users with certificates issued by CDA in XtreemOS project [32]; the other one, pam_gsi.so, is used to authenticate those with certificates conforming to RFC3820 [19], which are used in Globus and VOMS [9].

4.4 User mapping

As discussed in section 3, when there are large number of VO users access the same SP node simultaneously, it is critical to guarantee the isolation of users in terms of resource usage, security and fail-recover. We first analyze current OS mechanisms to address this issue and then propose a "*virtual account*" mapping mechanism to address the scalable accessing and isolation.

In current OS, users are identified and isolated by their uids. All system resources (processes, files, memory, etc) are labelled with given uids. Users share their resources via groups identified by gids. Currently, permission checking and file access control in OS are performed based on uids and gids. Without the modification of kernel, we could make use of existing mechanisms to realize the isolation of VO users if each VO user can be mapped onto local uid and gids.

Unlike the Globus grid-mapfile approach [12], we are not going to allocate several accounts in each SP server in advance. As all user or group information are requested via libc interfaces and further returned by NSS subsystem, a specific NSS module and an AMS are developed to provide *virtual account* for each VO user. *Virtual accounts* means they are accounts owning uid and gid, but they are not stored in system databases (/etc/passwd and /etc/group), and they are agnostic to local applications but recognized by kernel. Figure 3 depicts the mapping mechanism of virtual accounts.

When an application requests user information, the request will first be filtered by a specific NSS module (libnss_xos.so in figure 3, for example) to determine the type of request. If the request is not related to VO users, libnss_xos.so will give up the request. Otherwise, libnss_xos.so will contact AMS for returning user information as a standard data structure (struct passwd). It is not necessary to have preallocated accounts in SP server.

The total number of pre-allocated accounts is hard to be predicted to guarantee isolation among large number of VO users accessing the same node. Compared with physical accounts, scalability of virtual accounts lies in that a) user information is not stored in system databases but in separate databases built with BerkelyDB [24], and b) the allocation of uid and gid can be expanded to wider boundary, from 0 to $2^{32} - 1$ (the length of 32-bit integer).

Since each VO user has a local mapped virtual account, OS can isolate and control their behaviors like treating as conventional local users. Resource control, security control and fault isolation can be maintained via original mechanisms. Furthermore, for alleviating the burden of garbage collection, files created by VO users are stored in global filesystems such as NFS, while local temporary files will be cleared out when they log out.

4.5 Account Mapping Service

Account Mapping Service (AMS) plays a crucial role of managing runtime mapping information and acts as local policy engine for VO access on the node. It is designed as a separate daemon service running with root privileges so as to decouple the core VO support functionalities from specific PAM/NSS modules. The benefits of such design are:

 As for shared libraries, PAM and NSS modules process data in the same memory space of their driving applications. It is necessary to have a back-end

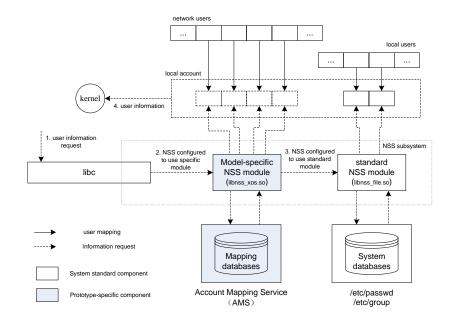


Figure 3: User mapping

service to securely maintain key mapping data with persistence support (e.g. in a database). AMS is designed as a centralized point to ensure the consistency of local mapping information.

 Since AMS could be configured to start at system boot time, it can handle updated data of user mapping and local policies at runtime. Also, it could provide the support for dynamically changing VOs in terms of adding/removing resources or adjusting scheduling policies.

Unlike PAM and OpenSSH which have been evaluated by million of users for ensuring security, AMS is a new component which could expose potential security holes. The following security considerations has been incorporated into the implementation of AMS:

- AMS restricts access only from local PAM/NSS modules by using Unix sockets rather than Internet sockets. Hence by setting access rights of socket files, only trusted PAM modules are able to store and fetch data in AMS. In any case the NSS module fetches read-only information from AMS.
- The trust relationship between PAM/NSS modules and AMS is established by creating random asymmetric keys. Based on this, the communication between PAM/NSS modules and AMS is encrypted with a one-time password.

5 Performance Evaluation

In this section we present our performance evaluations, which are designed to address various important metrics of remote execution in a distributed environment. We first evaluate the basic performance with respect to response time of authentication, average transfer rate and network connections, comparing with OpenSSH. And then, we examine the impact of our prototype on hosted parallel application using NAS Parallel Benchmarks (NPB) [10].

5.1 Experimental Environment Setup

We implement our prototype based on OpenSSH-4.5pl, and name it with XOS-SSH in XtreemOS project [23]. The comparison of our prototype with OpenSSH is done in a simulated distributed environment containing four virtual machine nodes in a physical server. The simulated environment is built on DELL PowerEdge 1950 with a quad-core Intel Xeon CPU, 4G memory. Four virtual machine nodes are created with VMware server (version 1.0.4) and each virtual machine node is assigned with a single 1.6 GHz CPU, 388M memory and 8.0G disk. CentOS4.3 is installed in each virtual machine node.

5.2 **Basic Performance Evaluation**

The basic performance is evaluated with simple and easygoing methodology, which is widely used in OpenSSH developer community. Although the methodology is imprecise, it illustrates the difference

Traffic statistics	OpenSSH	XOS-SSH
Between first and last package	27.328 sec	23.843 sec
Packages	112967	79365
Avg. packages/sec	4133.815	3328.692
Avg. package size	996.000 bytes	997.000 bytes
Bytes	112534474	79205972
Avg. bytes/sec	4117988.014	3322022.483
Avg. MBit/sec	32.944	26.576

Table 1: Traffic statistics of OpenSSH and XOS-SSH

of authentication and transfer traffic between XOS-SSH and OpenSSH. To compare the authentication time, we use the command "time ssh IPaddress /bin/true" in console.

As shown in Figure 4, the time spent in user mode is the same, but the time in kernel mode is longer for XOS-SSH than that for OpenSSH. As mentioned above, XOS-SSH has to deal with the complex authentication models and store credentials via KKRS [1] to consume more kernel time.

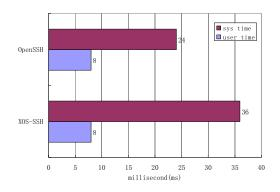


Figure 4: authentication time

For evaluation of network connection, a 100M file is transferred from client to server by scp. With wireshark [8], a traffic analyzer, we show the statistics information in Table 1.

Although packet format and protocol have been extended to transmit more content in XOS-SSH, there is not much influence on transmitting big blocks of data with scp. The average package size (Avg. package size in Table 1) indicates that XOS-SSH packs more content in each packet. As shown in Table 1, the total number of transmitted packets and the average speed of packet transmission decreased in XOS-SSH, but the incurred overhead is trivial.

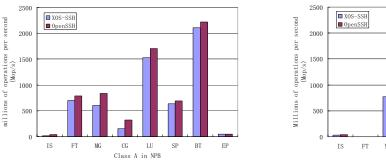
5.3 Evaluation of Parallel Applications on XOS-SSH

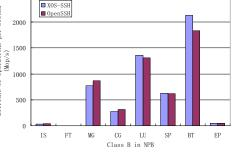
The OpenSSH is widely used to provide secure communication for HPC parallel applications, so we also evaluate the actual impact of XOS-SSH on hosted parallel HPC applications. The experiment is constructed to use NAS Parallel Benchmarks (NPB) [10], derived from the computing kernels common on Computational Fluid Dynamics (CFD) applications.

The experiment uses MPICH2 to construct the HPC experiment, which is a popular MPI tools to build MPI applications. Below the MPICH2, both OpenSSH and XOS-SSH provide a basic infrastructure for secure communication, which connects two heterogeneous trusted domains together. Each domain contains two nodes. One of trusted domains is configured with XtreemOS authentication model, and the other is using GSI authentication model. The difference between two authentication models lies in the delegation manner: XtreemOS model does not provide proxy delegation in current implementation, whereas GSI model supports proxy certificates for delegation. For simplicity, currently we use a pseudo proxy, similarly to MyProxy [17], to helps XtreemOS users delegate a proxy for remote authentication. The pseudo proxy is a short-lifetime data containing only randomly generated name and a temporary password. With this mechanism, XtreemOS users first store their credentials to a online credential repository with randomly created name and passwords. XOS-SSH then encapsulates name and password as proxy packet and sends it to SP servers. SP servers will contact with online service for user's credential after access is granted.

Figure 5 and 6 show results of NPB running on XOS-SSH and OpenSSH. NPB benchmarks of class A and class B was selected in experiments because class A is proposed for workstation and class B is for small parallel systems constructed by high-end workstations [11]. All items in NPB benchmarks are tested twice running on four nodes and average values are taken as our experimental data.

As shown in Figure 5, XOS-SSH has lower Millions of Operations per second (Mop/s) than OpenSSH





(a) NPB benchmarks of Class A to evaluate execution speed

(b) NPB benchmarks of Class B to evaluate execution speed

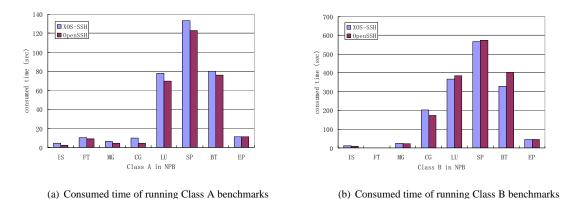


Figure 5: Comparison of millions of operations per second (Mop/s)

Figure 6: Comparison of consumed time (seconds)

in small size of Class A benchmarks. However, when computational size is enlarged to Class B, XOS-SSH expose several improvements, especially in some benchmarks such as LU, SP, and BT, which is specific to individual applications. In Class A benchmarks, the average Mop/s of XOS-SSH is 724.255, comparing to 830.405 of OpenSSH. But in Class B, XOS-SSH is higher than OpenSSH in average Mop/s, with the ratio of 655.75:630.61.

The difference occurred in figures maybe results from that: VO users are authenticated with their global credentials at login time and their accesses to local resources are enclosed within PAM session, so applications on behalf of them are not necessary to be checked during their execution. Hence, some application involved mass data transmission will benefit from the improvement. As shown by benchmarks of NPB Class B, some benchmarks such as LU, SP, and BT, which is more related to applications, are more efficient when compared with original ones.

The compassion of consumed time also illustrates the trivial overhead between XOS-SSH and OpenSSH, as shown in Figure 6. In Class A benchmarks, the average consumed time of XOS-SSH is 41.6525 while OpenSSH is 37.5488. However, in Class B benchmarks, the ratio of average consumed time has reduced, with 4499.858 of XOS-SSH and 4230.563 of OpenSSH. In Class B of Figure 7, we show multiple comparison details except the time of FT benchmark, because total consumed time of FT benchmark is higher than any other benchmark (34452.87:32234.22, in seconds).

6 Related works

In this paper, we discuss the design of lightweight remote execution tool based on OpenSSH and OS-level extensions. Other similar SSO support tools include those implemented in the Globus Security Infrastructure (GSI), GSI-SSH and MyProxy. The GSI-SSH is also a patched version of OpenSSH to authenticate users within the GSI framework. MyProxy[20] provides an online repository for storing proxy certificates for users, which are accessed by providing normal uid/pwd pair. They are not designed as a flexible framework to support other kinds of authentication models.

For security issues, maintaining a new set of security

data has caused new work burden to both administrators and end users. Traditional security frameworks such as NIS/YP[29], kerberos [28] and LDAP[13] provide centralized identity management, but at the risk of single point of failure. The mechanisms of Globus mapfile [12] has limitation of scalability when deploying in largescale Grid applications. Some works such as [21] provide plug-ins for GSI to improve the limitation of gridmapfile, however the Globus-dependent plug-ins can not be applied to other authentication models.In our design, the virtual account mapping mechanism built upon NSS extensions addressed the scalability issue while providing support for legacy applications.

7 Conclusion and Future work

In this paper, we present several issues hindering the utilization of current Grid software and identify challenges to realize remote execution cross heterogeneous security domains in VOs. We developed XOS-SSH, a lightweight user-centric tool by patching OpenSSH to use OS extensions developed in XtreemOS project. With the help of pluggable framework, specific authentication models could be processed by XOS-SSH in a unified way. Our design addresses several challenges by fully exploiting existing mechanisms in OS, including flexible protocol design to transfer authentication information, modelspecific PAM modules and scalable user mapping Our design significantly smoothes the gap between administrative domains built with specific authentication models, in term of seamless remote execution. We evaluate our solution through a set of experiments to measure its impact on parallel applications. The experimental data of performance show that our prototype incurs trivial overhead comparing to standard OpenSSH. Although our prototype can easily integrate heterogeneous domains together, the experiments in this paper have not covered the measurement of efficiency when there are huge amount of domains. We will continue to exploit existing OS extensions to support resource sharing on VOs in a secure, flexible and scalable manner.

8 Acknowledgments

This research is supported by XtreemOS project under European Commission FP6 Contract (No. 033576). We would like to thank Luis Pablo Prieto, Erich Focht, Yvon Jegou and Zhiwei Xu for their support and insightful discussion.

References

[1] Kernel key retention service. http://lxr.linux.no/source/Documentation/keys.txt.

- [2] Liberty Alliance. http://www.projectliberty.org/.
- [3] NCSA/SDSC Cyberinfrastructure User Survey 2005&2006. http://www.ci-partnership.org/survey/.
- [4] Open middleware infrastructure institute (omii). http://www.omii.ac.uk/.
- [5] Openssh. http://www.openssh.org/.
- [6] System databases and name service switch. http://www.gnu.org/software/libc/manual/htmL node/Name-Service-Switch.html.
- [7] The China National Grid (CNGrid) Project. http://i.cs.hku.hk/ clwang/grid/CNGrid.html.
- [8] Wireshark. http://www.wireshark.org/.
- [9] ALFIERIA, R., CECCHINIB, R., CIASCHINIC, V., DELLAGNEL-LOD, L., FROHNERE, A., LOIXRENTEYF, K., AND SPATAROG, F. From gridmap-file to VOMS: managing authorization in a Grid environment. *Future Generation Computer Systems 2005*, 21 (2005), 549–558.
- [10] BAILEY, D., BARSZCZ, E., BARTON, J., BROWNING, D., R.L., CARTER, DAGUM, L., FATOOHI, R., FREDERICKSON, P., LASINSKI, T., SCHREIBER, R., SIMON, H., VENKATAKR-ISHNAN, V., AND WEERATUNGA, S. The Nas Parallel Benchmarks. *International Journal of High Performance Computing Applications 5*, 3 (1991), 63–73.
- [11] BAILEY, D., HARRIS, T., SAPHIR, W., DER WIJNGAART, R. V., WOO, A., AND YARROW, M. The NAS Parallel Benchmarks 2.0. Tech. rep., NAS Technical Report NAS- 95-020, 1995.
- [12] BUTLER, R., ENGERT, D., FOSTER, I., KESSELMAN, C., TUECKE, S., VOLMER, J., AND WELCH., V. A National-Scale Authentication Infrastructure. *IEEE Computer 33*, 12 (2000), 60– 66.
- [13] CARTER, G. LDAP system administration. O'Reilly & Associates, Inc, 2003.
- [14] COPPOLA, M., JEGOU, Y., MATTHEWS, B., MORIN, C., PRI-ETO, L. P., SANCHEZ, O. D., YANG, E. Y., AND YU, H. Virtual organization support within a grid-wide operating system. *IEEE Internet Computing* 12, 2 (2008), 22–28.
- [15] E., D. W., AND S., D. F. UNICORE: A Grid Computing Environment. In *Lecture Notes in Computer Science* (Springer Berlin / Heidelberg, 2001), Springer, pp. 81–92.
- [16] ERDOS, M., AND CANTOR, S. Shibboleth-Architecture DRAFT v0.5. http://shibboleth.internet2.edu/docs/draftinternet2-shibboleth-architecutre-05.pdf.
- [17] FLEURY, T., BASNEY, J., AND WELCH, V. An online credential repository for the grid: MyProxy. In *Proceedings of the 3rd ACM* workshop on Secure web services (SWS'06) (2006), pp. 95–102.
- [18] FOSTER, I., KESSELMAN, C., AND TUECKE, S. The anatomy of the grid: Enabling scalable virtual organizations. *International Journal of High Performance Computing Applications 15*, 3 (2001), 200–222.
- [19] HOUSLEY R., POLK W., F. W., AND SOLO, D. Internet X.509 Public Key Infrastructure Certificate and Certificate Revocation List (CRL) Profile [RFC 3280], 2002.
- [20] J. N., AND V. T. S. W. An online credential repository for the grid: MyProxy. In 10th IEEE International Symposium on High Performance Distributed Computing (HPDC-10 '01) (2001), pp. 104–112.
- [21] JANKOWSKI, M., WOLNIEWICZ, P., AND MEYER, N. Virtual User System for Globus Based Grids. In *Proceedings of Cracow Grid Workshop (Cracow'04)* (2005), pp. 316–322.

- [22] LAURE, E., AND HEMMER, F. Middleware for the Next Generation Grid Infrastructure. In *Proceedings of Computing in High Energy and Nuclear Physics (CHEP)* (2004).
- [23] MORIN, C. Xtreemos: a grid operating system making your computer ready for participating in virtual organizations. In *Proceed*ings of ISORC'07 (July 2007), vol. 5, pp. 347–368.
- [24] OLSON, M. A., BOSTIC, K., AND SELTZER, M. Berkeley db. In Proceedings of 1999 USENIX Annual Technical Conference (1999), pp. 183–192.
- [25] PASHALIDIS, A., AND MITCHELL, C. A taxonomy of single sign-on systems. In Proc. ACISP'03 (2003), pp. 249–257.
- [26] ROSENBERG, J., AND REMY, D. Securing Web Services with WS-Security: Demystifying WS-Security, WS-Policy, SAML, XML Signature, and XML Encryption. O'Reilly & Associates, Inc, 2004.
- [27] SAMAR, V. Unified login with pluggable authentication modules (PAM). Proceedings of the 3rd ACM conference on Computer and communications security (1996), 1–10.
- [28] STEINER, J., NEUMAN, C., AND SCHILLER, J. I. Kerberos: An authentication service for open network systems. In *Proc.* USENIX Winter Conf (Feb 1988), pp. 192–202.
- [29] STERN, H., EISLER, M., AND LABIAGA, R. Managing NFS and NIS. O'Reilly & Associates, Inc, 2001.
- [30] WELCH1, V., FOSTER, I., KESSELMAN, C., MULMO, O., PEARLMAN, L., TUECKE, S., GAWOR, J., MEDER, S., AND SIEBENLIST, F. X.509 Proxy Certificates for Dynamic Delegation. In 3rd Annual PKI R&D Workshop (2004).
- [31] XTREEMOS CONSORTIUM. D2.1.2 node-level VO support specification. XtreemOS deliverable, November 2007.
- [32] XTREEMOS CONSORTIUM. D3.5.4: Second Specification of Security Services. XtreemOS deliverable, November 2007.
- [33] XTREEMOS CONSORTIUM. D3.5.6: Report on Formal Analysis of Security Properties. XtreemOS deliverable, November 2007.