Ballot permutations in Prêt à Voter

Vanessa Teague University of Melbourne Joint work with Peter Y A Ryan Luxembourg University

Summary

- This talk is about how we should construct the candidate order in Prêt à Voter
 - There are lots of alternatives available
 - This is one more, arguably the best
 - It's only good for selecting one candidate
 - Not for STV, IRV, AV etc.

Outline

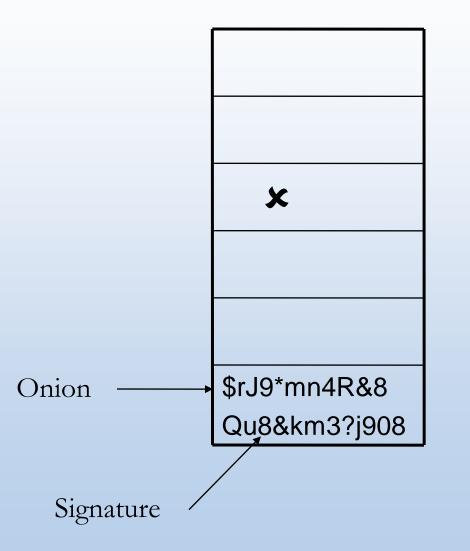
- Intro to Prêt à Voter
- Existing ways of generating the candidate ordering
- Some issues in some circumstances
- Our solution
 - For prime numbers of candidates
 - For composites

Prêt à Voter

- Uses pre-prepared ballot forms that encode the vote in familiar form.
- The candidate list is randomised for each ballot form.
- Information defining the candidate list is encrypted in an "onion" value printed on each ballot form.

Red	
Green	×
Chequered	
Fuzzy	
Cross	
	\$rJ9*mn4R&8

Voter's Ballot Receipt



- Various procedures to ensure the onion
 - Matches the candidate list
 - Doesn't leak the candidate list (except with the right key)
- Tallying on a bulletin board
 - With proof of correctness

Outline

- Intro to Prêt à Voter
- Existing ways of generating the candidate ordering
- Some issues in some circumstances
- Our solution
 - For prime numbers of candidates
 - For composites

Existing ways of randomising the candidate list

- Print one ciphertext per candidate [PaV05, Scratch & Vote, Xia et al EVT08]
 - But might use too much space
- 2. Use cyclic shifts of a fixed order [Pav06]
 - But depends on voter vigilance to verify checkmarks aren't shifted
- 3. Use a single ciphertext to encode a random permutation [PaVwithPaillier08]
 - But decryption on the BB may violate privacy

Full permutations in one ciphertext


- Could we write a full permutation, but in one ciphertext?
 - Mix all the ({permutation}, {index}) pairs
 - Decrypt the permutation on the BB and derive the selected candidate name
 - Vulnerable to a pattern-recognition (a.k.a. "Italian") attack when there are lots of candidates, even for first-past-the-post
 - Adding a cyclic shift, as in [PaVwithPaillier08], doesn't fix it


Outline

- Intro to Prêt à Voter
- Existing ways of generating the candidate ordering
- Some issues in some circumstances
- Our solution
 - For prime numbers of candidates
 - For composites

Full permutations in one ciphertext (con't)

 The coercer visits the voter after he votes but before tallying, and demands to know his ballot permutation





- The voter could lie, but...

Full permutations in one ciphertext (con't)

- When the permutations are decrypted on the BB, the coercer
 - Looks for the claimed ballot permutation
 - If n! > #voters, there's only likely to be one vote consistent with the voter's story
 - Or 0 if he lied
 - Sees which candidate was chosen
 - Rewards or punishes the voter
 - (If the voter somehow knows another tabulated permutation, he can resist coercion)

Cyclic shifts vs "defence in depth"

- Perfectly hiding, but reliant on some voter vigilance
- if an attacker can manipulate some checkmarks undetected, she can systematically skew the outcome.
 - e.g. if Green is always two steps after Red, attack a precinct where everyone votes Green and shift checkmarks 2 steps to benefit Red
 - Benaloh's hash chain of receipts would fix this
 except the immediate input attack 12

Outline

- Intro to Prêt à Voter
- Existing ways of generating the candidate ordering
- Some issues in some circumstances
- Our solution
 - For prime numbers of candidates
 - For composites

Florentine squares

- Key property:
- For any two distinct candidates A and B and for any shift t, there exists exactly one row such that A and B are separated by t.
- So, assuming that the adversary doesn't know the row, shifting the X is equally likely to produce any other candidate.

Using Florentine squares

 Florentine squares are well known and easy to construct when n is prime

– (n = #candidates)

- C = k.i mod n
 - -C = candidate,
 - -k = row,
 - -i = column

0	1	2	3	4	5	6
0	2	4	6	1	3	5
0	3	6	2	5	1	4
0	4	1	5	2	6	3
0	5	3	1	6	4	2
0	6	5	4	3	2	1

Using Florentine squares

- We still need a cyclic shift s
- Now each ballot has two onions:

– {k} $k \in [1,n-1]$, the row of the Florentine square

 $-\{s\} s \in Z_q^*$, a cyclic shift.

 The candidate order will be given by the k-th row shifted cyclically upwards by:

 $k^{-1} s \pmod{n}$

Extracting and tallying the vote

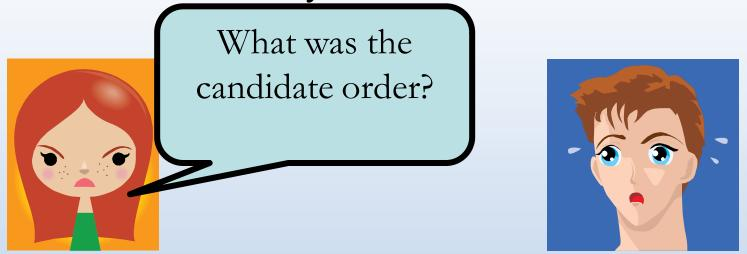
- Thus, for a ballot with k and s, for which the voter chooses index i, their candidate will be:
- i·k + s (mod n)
- Thus we can transform the receipt
 - •(i, {k}, {s})
 - $\ensuremath{\bullet}\xspace$ Using the additive homomorphism \oplus

•To $i\{k\} \oplus \{s\} = \{i \cdot k + s\}$

• Which can be put through mixes.

Receipt freeness

• The coercer can try the same attack



- But the voter just lies about the cyclic shift
 - Pretends that the true ballot permutation was whatever he really received, shifted to please the coercer

Non-prime numbers of candidates

- We could just pad it out with NULL candidates, or
- Construct the ballot permutation from F_p , where p is the largest prime less than n

– Choose a random row of F_p

- Insert p+1, p+2, ... in random places until enough candidates
- Apply a cyclic shift

Non-prime numbers of candidates (con't)

- Now there are 2 + (n-p) ciphertexts on the ballot
 - (n is the number of candidates, p the nearest smaller prime)
- This retains the symmetry property

 so shifting the checkmark produces no systematic shift from one candidate to another

Non-prime numbers of candidates Privacy and tabulation

• The tabulation reveals some, but not much, info about the candidate selection

Whether the candidate came from the Florentine square part or not,

but equally likely to be any candidate

A coercer may try the pattern-based attack

 But again the voter just lies about the cyclic shift

Attack models

- This seems to counter the skewing attack, or at least ensure that the attacker can at best randomise votes.
- But no good if she tries to manipulate the k and s onions
- This seems best countered by applying signatures to these and perhaps pre-posting them to the WBB.
- Note: we can pre-audit such signatures, in contrast to the signatures on the receipts.

Further work

Other voting schemes

- AV, STV, etc