USENIX Association

Proceedings of the 12th USENIX Security Symposium

Washington, D.C., USA August 4–8, 2003



© 2003 by The USENIX Association All Rights Reserved For more information about the USENIX Association: Phone: 1 510 528 8649 FAX: 1 510 548 5738 Email: office@usenix.org WWW: http://www.usenix.org

Rights to individual papers remain with the author or the author's employer.

Permission is granted for noncommercial reproduction of the work for educational or research purposes. This copyright notice must be included in the reproduced paper. USENIX acknowledges all trademarks herein.

802.11 Denial-of-Service Attacks: Real Vulnerabilities and Practical Solutions

John Bellardo and Stefan Savage Department of Computer Science and Engineering University of California at San Diego

Abstract

The convenience of 802.11-based wireless access networks has led to widespread deployment in the consumer, industrial and military sectors. However, this use is predicated on an implicit assumption of confidentiality and availability. While the security flaws in 802.11's basic confidentially mechanisms have been widely publicized, the threats to network availability are far less widely appreciated. In fact, it has been suggested that 802.11 is highly susceptible to malicious denial-of-service (DoS) attacks targeting its management and media access protocols. This paper provides an experimental analysis of such 802.11-specific attacks – their practicality, their efficacy and potential low-overhead implementation changes to mitigate the underlying vulnerabilities.

1 Introduction

The combination of free spectrum, efficient channel coding and cheap interface hardware have made 802.11-based access networks extremely popular. For a couple hundred dollars a user can buy an 802.11 access point that seamlessly extends their existing network connectivity for almost 100 meters. As a result, the market for 802.11-based LANs exceeded \$1 Billion in 2001 and includes widespread use in the home, enterprise and government/military sectors, as well as an emerging market in public area wireless networks. However, this same widespread deployment makes 802.11-based networks an attractive target for potential attackers. Indeed, recent research has demonstrated basic flaws in 802.11's encryption mechanisms [FMS01, BGW01] and authentication protocols [ASJZ01] - ultimately leading to the creation of a series of protocol extensions and replacements (e.g., WPA, 802.11i, 802.1X) to address these problems. However, most of this work has focused *primarily* on the requirements of access control and confidentiality, rather than availability.

In contrast, this paper focuses on the threats posed by denial-of-service (DoS) attacks against 802.11's MAC protocol. Such attacks, which prevent legitimate users from accessing the network, are a vexing problem in all networks, but they are particularly threatening in the wireless context. Without a physical infrastructure, an attacker is afforded considerable flexibility in deciding where and when to attack, as well as enhanced anonymity due to the difficulty in locating the source of individual wireless transmissions. Moreover, the relative immaturity of 802.11-based network management tools makes it unlikely that a well-planned attack will be quickly diagnosed. Finally, as we will show, vulnerabilities in the 802.11 MAC protocol allow an attacker to selectively or completely disrupt service to the network using relatively few packets and low power consumption.

This paper makes four principal contributions. First, we provide a description of vulnerabilities in the 802.11 management and media access services that are vulnerable to attack. Second, we demonstrate that all such attacks are practical to implement by circumventing the normal operation of the firmware in commodity 802.11 devices. Third, we implement two important classes of denial-of-service attacks and investigate the range of their practical effectiveness. Finally, we describe, implement and evaluate non-cryptographic countermeasures that can be implemented in the firmware of existing MAC hardware.

The rest of this paper is structured as follows: Section 2 describes related security research conducted by others in academia, as well as unpublished, but contemporaneous, work from the "blackhat" security community. Section 3 describes and categorizes existing denial-of-service vulnerabilities in 802.11's MAC protocol. In Section 4 we use live experiments and simulation to analyze the practicality and efficacy of these attacks, followed by an evaluation of low-overhead countermeasures to mitigate

the underlying vulnerabilities. Finally, we summarize our findings in Section 5.

2 Related Work

A great deal of research has already been focused on 802.11 network security. Most of this work has focused on weaknesses in the wired equivalency protocol (WEP) intended to provide data privacy between 802.11 clients and access points. WEP relies on shared secret keys to support a challengeresponse authentication protocol and for encrypting data packets. In 2001, Fluhrer et al. identified recurring weak keys in WEP, and showed how to use them to recover the secret key [FMS01]. Once the key is known, an attacker can both fully utilize network resources and monitor the traffic of other network nodes. In a recent paper, Stubblefield et al., demonstrate an implementation of this attack that was able to recover a 128-bit WEP key purely through passive monitoring [SIR02]. In addition, Borisov et al. have identified vulnerabilities that allow WEP-protected frames to be modified, new frames to be injected, authentication frames to be spoofed and plain text to be recovered from encrypted frames – all without knowing the shared secret key [BGW01].

While these works comprise the best known body of 802.11 security research, there has also been some attention focused on denial-of-service vulnerabilities unique to 802.11. As part of his PhD thesis, Lough identifies a number of security vulnerabilities in the 802.11 MAC protocol, including those that lead to the deauthentication/disassociation and virtual carrier-sense attacks presented in this paper [Lou01]. However, while Lough's thesis identifies these vulnerabilities, it does not validate them empirically. We demonstrate that such validation is critical to assessing the true threat of such attacks.

In addition to Lough's work, Faria and Cheriton consider the problems posed by authentication DoS attacks. They identify those assumption violations that lead to the vulnerabilities and propose a new authentication framework to address the problems [FC02]. Unlike their work, this paper focuses on validating the impact of the attacks and developing light-weight solutions that do not require significant changes to existing standards or extensive use of cryptography.

The deauthentication/disassociation attack is fairly straightforward to implement and while writing this paper we discovered several in the "black hat" community who had done so before us. Lacking publication dates it is difficult to determine the

ordering of these efforts, but we are aware of three implementations to date: one by Baird and Lynn (AirJack) presented at BlackHat Briefings in July of 2002, another due to Schiffman and presented at the same event (Omerta), and a tool by Floeter (void11) that appears to be roughly contemporaenous [LB02, Sch02, Flo02]. As part of his implementation, Schiffman also discusses a general purpose toolkit, called Radiate, for injecting raw 802.11 frames into the channel. However, since this toolkit works through the firmware it is only able to generate a subset of legitimate 802.11 frames. Compared to this previous work, our contribution lies in evaluating the impact of the attack, providing a cheap means to mitigate such attacks and in providing an infrastructure for mounting a wider class of attacks (including the virtual carrier-sense attack).

Congestion-based MAC layer denial of service attacks have also been studied previously. Gupta et al. examined DoS attacks in 802.11 ad hoc networks and show that traditional wireline-based detection and prevention approaches do not work, and propose the use of MAC layer fairness to mitigate the problem [GKF02]. Kyasanur and Vaidya also look at congestion-based MAC DoS attacks, but from a general 802.11 prospective, not the purely ad hoc prospective [KV03]. They propose a straightforward method for detecting such attacks. In addition they propose and simulate a defense where uncompromised nodes cooperate to control the frame rate at the compromised node. Compared to these papers, we focus on attacks on the 802.11 MAC protocol itself rather than pure resource consumption attacks.

Finally, to provide a long-term solution to 802.11's security problems, the 802.11 TGi working group has proposed the standard use of the 802.1X protocol [IEE01] for authentication in future versions of 802.11 products, in addition to both short-term and long-term modifications to the privacy functions. However, while the working group is clearly aware of threats from unauthenticated management frames and spoofed control frames (e.g., [Abo02, Moo02]), to the best of our knowledge there is no protection against such attacks in the current drafts under discussion.

3 Vulnerabilities

The 802.11 MAC layer incorporates functionality uniquely designed to address problems specific to wireless networks. In particular, this includes the ability to discover networks, join and leave networks, and coordinate access to the radio medium.

The vulnerabilities discussed in this section result directly from this additional functionality and can be broadly placed into two categories: identity and media-access control.

3.1 Identity Vulnerabilities

Identity vulnerabilities arise from the implicit trust 802.11 networks place in a speaker's source address. As is the case with wired Ethernet hosts, 802.11 nodes are identified at the MAC layer with globally unique 12 byte addresses. A field in the MAC frame holds both the senders and the receivers addresses, as reported by the sender of the frame. For "class one" frames, including most management and control messages, standard 802.11 networks do not include any mechanism for verifying the correctness of the self-reported identity. Consequently, an attacker may "spoof" other nodes and request various MAC-layer services on their behalf. This leads to several distinct vulnerabilities.

3.1.1 Deauthentication

Exemplifying this problem is the deauthentication attack. After an 802.11 client has selected an access point to use for communication, it must first authenticate itself to the AP before further communication may commence. Moreover, part of the authentication framework is a message that allows clients and access points to explicitly request deauthentication from one another. Unfortunately, this message itself is not authenticated using any keying material. Consequently the attacker may spoof this message, either pretending to be the access point or the client, and direct it to the other party (see Figure 1). In response, the access point or client will exit the authenticated state and will refuse all further packets until authentication is reestablished. How long reestablishment takes is a function of how aggressively the client will attempt to reauthenticate and any higher-level timeouts or backoffs that may suppress the demand for communication. By repeating the attack persistently a client may be kept from transmitting or receiving data indefinitely.

One of the strengths of this attack is its great flexibility: an attacker may elect to deny access to individual clients, or even rate limit their access, in addition to simply denying service to the entire channel. However, accomplishing these goals efficiently requires the attacker to promiscuously monitor the channel and send deauthentication messages only when a new authentication has successfully taken place (indicated by the client's attempt to associate with the access point). As well, to prevent a client

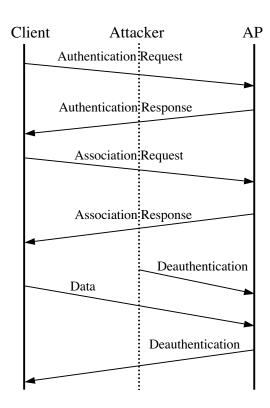


Figure 1: Graphical depiction of the deauthentication attack. Note that the attacker needs only generate one packet for every six exchanged between the client and access point.

from "escaping" to a neighboring access point, the attacker must periodically scan all channels to ensure that the client has not switched to another overlapping access point.

3.1.2 Disassociation

A very similar vulnerability may be found in the association protocol that follows authentication. Since a client may be authenticated with multiple access points at once, the 802.11 standard provides a special association message to allow the client and access point to agree which access point shall have responsibility for forwarding packets to and from the wired network on the client's behalf. As with authentication, association frames are unauthenticated, and 802.11 provides a disassociation message similar to the deauthentication message described earlier. Exploiting this vulnerability is functionally identical to the deauthentication attack. However, it is worth noting that the disassociation attack is slightly less efficient than the deauthentication attack. This is because deauthentication forces the victim node to do more work to return to the associated state than does disassociation, ultimately requiring less work on the part of the attacker.

3.1.3 Power Saving

The power conservation functions of 802.11 also present several identity-based vulnerabilities. To conserve energy, clients are allowed to enter a sleep state during which they are unable to transmit or receive. Before entering the sleep state the client announces its intention so the access point can start buffering any inbound traffic for the node. Occasionally the client awakens and polls the access point for any pending traffic. If there is any buffered data at this time, the access point delivers it and subsequently discards the contents of its buffer. By spoofing the polling message on behalf of the client, an attacker cay cause the access point to discard the clients packets while it is asleep.

Along the same vein, it is potentially possible to trick the client node into thinking there are no buffered packets at the access point when in fact there are. The presence of buffered packets is indicated in a periodically broadcast packet called the traffic indication map, or TIM. If the TIM message itself is spoofed, an attacker may convince a client that there is no pending data for it and the client will immediately revert back to the sleep state.

Finally, the power conservation mechanisms rely on time synchronization between the access point and its clients so clients know when to awake. Key synchronization information, such as the period of TIM packets and a timestamp broadcast by the access point, are sent unauthenticated and in the clear. By forging these management packets, an attacker can cause a client node to fall out of sync with the access point and fail to wake up at the appropriate times.

While all of the vulnerabilities in this section could be resolved with appropriate authentication of all messages, it seems unlikely that such a capability will emerge soon. With an installed base of over 15 million legacy 802.11 devices, the enormous growth of the public-area wireless access market and the managerial burden imposed by the shared key management of 802.1X, it seems unlikely that there will be universal deployment of mutual authentication infrastructure any time soon. Moreover, it is not clear whether future versions of the 802.11 specification will protect management frames such as deauthentication (while it is clear they are aware of the problem, the current work of the TGi working group still leaves the deauthentication operation unprotected).

3.2 Media Access Vulnerabilities

802.11 networks go through significant effort to avoid transmit collisions. Due to hidden terminals perfect collision detection is not possible and a combination of physical carrier-sense and virtual carrier-sense mechanisms are employed in tandem to control access to the channel [BDSZ94]. Both of these mechanisms may be exploited by an attacker.

First, to prioritize access to the radio medium four time windows are defined. For the purposes of this discussion only two are important: the Short Interframe Space (SIFS) and the longer Distributed Coordination Function Interframe Space (DIFS). Before any frame can be sent the sending radio must observe a quiet medium for one of the defined window periods. The SIFS window is used for frames sent as part of a preexisting frame exchange (for example, the explicit ACK frame sent in response to a previously transmitted data frame). The DIFS window is used for nodes wishing to initiate a new frame exchange. To avoid all nodes transmitting immediately after the DIFS expires, the time after the DIFS is subdivided into slots. Each transmitting node randomly and with equal probability picks a slot in which to start transmitting. If a collision does occur (indicated implicitly by the lack of an immediate acknowledgment), the sender uses a random exponential backoff algorithm before retransmitting.

Since every transmitting node must wait at least an SIFS interval, if not longer, an attacker may completely monopolize the channel by sending a short signal before the end of every SIFS period. While this attack would likely be highly effective, it also requires the attacker to expend considerable energy. A SIFS period is only 20 microseconds on 802.11b networks, leading to a duty cycle of 50,000 packets per second in order to disable all access to the network.

A more serious vulnerability arises from the virtual carrier-sense mechanism used to mitigate collisions from hidden terminals. Each 802.11 frame carries a *Duration* field that indicates the number of microseconds that the channel is reserved. This value, in turn, is used to program the *Network Allocation Vector* (NAV) on each node. Only when a node's NAV reaches 0 is it allowed to transmit. This feature is principally used by the explicit request to send (RTS) / clear to send (CTS) handshake that can be used to synchronize access to the channel when a hidden terminal may be interfering with transmissions.

During this handshake the sending node first sends a small RTS frame that includes a duration

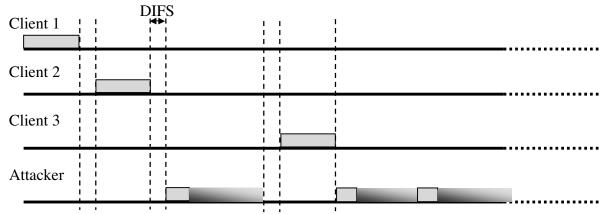


Figure 2: Graphical depiction of the virtual carrier-sense attack in action. The gradient portion of the attacker's frame indicates time reserved by the duration field although no data is actually sent. Continually sending the attack frames back to back prevents other nodes from sending legitimate frames.

large enough to complete the RTS/CTS sequence – including the CTS frame, the data frame, and the subsequent acknowledgment frame. The destination node replies to the RTS with a CTS, containing a new duration field updated to account for the time already elapsed during the sequence. After the CTS is sent, every node in radio range of either the sending or receiving node will have updated their NAV and will defer all transmissions for the duration of the future transaction. While the RTS/CTS feature is rarely used in practice, respecting the virtual carrier-sense function indicated by the duration field is mandatory in all 802.11 implementations.

An attacker may exploit this feature by asserting a large duration field, thereby preventing well-behaved clients from gaining access to the channel (as shown in Figure 2). While it is possible to use almost any frame type to control the NAV, including an ACK, using the RTS has some advantages. Since a well-behaved node will always respond to RTS with a CTS, an attacker may co-opt legitimate nodes to propagate the attack further than it could on its own. Moreover, this approach allows an attacker to transmit with extremely low power or using a directional antennae, thereby reducing the probability of being located.

The maximum value for the NAV is 32767, or roughly 32 milliseconds on 802.11b networks, so in principal an attacker need only transmit approximately 30 times a second to jam all access to the channel. Finally, it is worth noting that RTS, CTS and ACK frames are not authenticated in any current or upcoming 802.11 standard. However, even if they were authenticated, this would only provide non-repudiation since, by design, the virtual-carrier sense feature impacts all nodes on the same channel.

4 Practical Attacks and Defenses

While the previous vulnerabilities are severe in principal, understanding their true threat potential requires evaluating the practicality of implementing them and how well they perform in practice. In this section we examine these issues as well as discussing the efficacy of several low-overhead defense mechanisms.

4.1 802.11 Attack Infrastructure

From a purely practical perspective, a key engineering question is, "Can an attack be generated with commodity hardware?" While theoretical vulnerabilities are clearly important, we feel that attacks with software implementations represent a qualitatively greater threat since they are available to a dramatically expanded set of potential attackers.

At first glance this appears to be a trivial problem since all 802.11 Network Interface Cards (NIC) are inherently able to generate arbitrary frames. However, in practice, all 802.11(a,b) devices we are aware of implement key MAC functions in firmware and moderate access to the radio through a constrained interface. The implementation of this firmware, in turn, dictates the limits of how a NIC can be used by an attacker. Indeed, in reviewing preprints of this paper, several 802.11 experts declared the virtual carrier-sense attack infeasible in practice due to such limitations.

In testing a wide variety of 802.11 NICs we have found that most allow the generation of management frames necessary to exploit the identity attacks described earlier – typically using semi-documented or undocumented modes of operation, such as HostAP

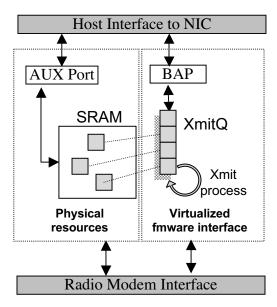


Figure 3: A block diagram depicting how the "aux port" can be used to circumvent the limitations imposed by the firmware. By using this raw memory interface, the host can transform "normal" packets into arbitrary 802.11 frames as they are transmitted.

and HostBSS mode in Intersil firmware. However, these same devices do **not** typically allow the generation of any control frames, permit other key fields (such as Duration and FCS) to be specified by the host, or allow reserved or illegal field values to be transmitted. Instead, the firmware overwrites these fields with appropriate values after the host requests that queued data be transmitted. While it might be possible to reverse-engineer the firmware to remove this limitation, we believe the effort to do so would be considerable. Instead, we have developed an alternative mechanism to sidestep the limitations imposed by the firmware interface. To understand our approach it is first necessary to understand the architecture of existing 802.11 products.

Most commodity 802.11 devices, including those using Intersil Prism, Lucent/Agere/Orinoco/Proxim Hermes and Cisco Aironet chipsets are based on an initial MAC design originated by Choice Microsystems (since acquired by Intersil). In this architecture, all low-level functions – including frame transmission, scheduling, acknowledgement, and fragmentation – are implemented in firmware while the host is simply responsible for managing data transfer to and from the device. Data transfer is achieved through a firmware-implemented "Buffer Access Path" (BAP) that shields the driver writer from the details of NIC memory management and synchronization. While the BAP interface will typ-

ically accept raw 802.11 frames, these packets are then further interpreted by concurrent firmware processes. As a result, only a subset of potential frames can be successfully transmitted by the host.

However, Choice-based MACs also provide an unbuffered, unsychronized raw memory access interface for debug purposes – typically called the "aux port". By properly configuring the host and NIC, it is possible to write a frame via the BAP interface, locate it in the NIC's SRAM, request a transmission, and then modify the packet via the aux port - after the firmware has processed it, but before it is actually transmitted. This process is depicted in Figure 3. To synchronize the host and NIC, a simple barrier can be implemented by spinning on an 802.11 header field (such as duration) that is overwritten by the firmware. Alternatively, the host can continuously overwrite if synchronization is unnecessary. In practice, this "data race" approach, while undeniably ugly, is both reliable and permits the generation of arbitrary 802.11 MAC frames. Using this method we are able to implement any of the attacks previously described using off-the-shelf hardware. We believe we are the first to demonstrate this capability using commodity equipment.

Our prototype, called Swat, consists of an iPAQ H3600 Pocket PC, running Familiar Linux, with a DLink DWL-650 PCMCIA 802.11 interface mounted in a standard PC Card sleeve. The entire device weighs approximately 375g (a bit over 12 oz) and is easily concealed in a coat pocket. More modern Pocket PCs, such as the Toshiba e740/e750 and the HP iPAQ 5450, include integral 802.11 functionally and could accomplish the same feats with roughly half the size and weight.

To experiment with denial-of-service attacks we have built a demonstration application that passively monitors wireless channels for APs and clients. Individual clients are identified initially by their MAC address, but as they generate traffic, a custom DNS resolver and a slightly modified version of dsniff [Son] is used to isolate better identifiers (e.g., userids, DNS address of IMAP server, etc). These identifiers can be used to select individual hosts for attack, or all hosts may be attacked en masse. The application and the actual device are pictured in Figure 4.

In the remainder of this section, we analyze the impact of the deauthentication attack and a preliminary defense mechanism, followed by a similar examination of the virtual carrier-sense attack and defense.

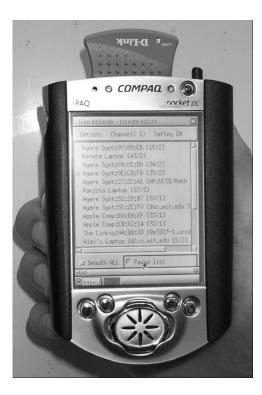


Figure 4: iPAQ H3600 with Dlink DWL-650 card, running Swat attack testing tool. Individual clients and AP's are identified either using MAC address or by passively monitoring the channel and extracting destination IP addresses and DNS names.

4.2 Deauthentication Attack

Our implementation of this attack promiscuously monitors all network activity, including nondata 802.11 frames, and matches the source and destination MAC address against a list of attack targets. If a data or association response frame is received from a target, we issue a spoofed deauthentication frame to the access point on behalf of the client. To avoid buffer overflow in congested networks on the attacking machine, deauthentication frames are rate limited to 10 frames per second per client. This limit is reset when an access point acknowledges receipt of a deauthentication frame.

We tested this implementation in a small 802.11 network composed of 7 machines: 1 attacker, 1 access point, 1 monitoring station, and 4 legitimate clients. The access point was built using the Linux HostAP driver, which provides an in-kernel software-based access point. Each of the clients attempted to transfer, via ftp, a large file through the access point machine – a transfer which exceeded the testing period. We mounted two attacks on the network. The

first, illustrated by the thin rectangle in Figure 5, was directed against a single client running MacOS X. This client's transfer was immediately halted, and even though the attack lasted less than ten seconds, the client did not resume transmitting at its previous rate for more than a minute. This amplification was due to a combination of an extended delay while the client probed for other access points and the exponential backoff being employed by the ftp server's TCP implementation.

The second attack, delineated by the wider rectangle in the same figure, was directed against all four clients. Service is virtually halted during this period, although the Windows XP client is able to send a number of packets successfully. This anomaly has two sources. First, these are not data packets from the ftp session but rather UDP packets used by Window's DCE RPC service and not subject to TCP's congestion control procedure. Second, there is a small race condition in our attack implementation between the time a client receives the successful association response and the time the attacker sends the deauthentication frame. The WinXP client used this small window to send approximately ten UDP packets before the attacking node shut them down. Modifying the implementation to send the deauthentication packets after both authentication and association would mitigate this effect.

A number of smaller, directed attacks were performed in addition to those in Figure 5. The small tests were done using the extended 802.11 infrastructure found at UCSD with varied victims. Recent versions of Windows, Linux, and the MacOS all gave up on the targeted access point and kept trying to find others. Slightly older versions of the same systems never attempted to switch access points and were completely disconnected using the less sophisticated version of the attack. The attack even caused one device, an HP Jornada Pocket PC, to consistently crash.

The deauthentication vulnerability can be solved directly by explicitly authenticating management frames and dropping invalid requests. However, the standardization of such capabilities is still some ways off and it is clear that legacy MAC designs do not have sufficient CPU capacity to implement this functionality as a software upgrade. Therefore, system-level defenses with low-overhead can still offer significant value. In particular, by delaying the effects of deauthentication or disassociation requests (e.g., by queuing such requests for 5-10 seconds) an AP has the opportunity to observe subsequent packets from the client. If a data packet arrives after a deauthentication or disassociation re-

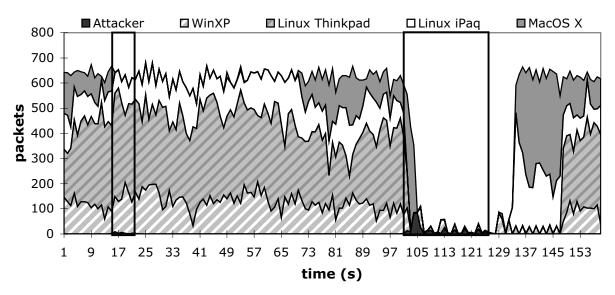


Figure 5: Packets sent by each of the 4 client nodes during the deauthentication attack. The first attack, against the MacOS client, started at second 15 and lasted 8 seconds. The second attack against all the clients started at 101 and lasted for 26 seconds. The attacking node consumes a negligible amount of bandwidth due to the rate limiting.

quest is queued, that request is discarded – since a legitimate client would never generate packets in that order. The same approach can be used in reverse to mitigate forged deauthentication packets sent to the client on behalf of the AP. This approach has the advantage that it can be implemented with a simple firmware modification to existing NICs and access points, without requiring a new management structure.

To test this defense we modified the access point used in our experiments as described above, using a timeout value of 10 seconds for each management request. We then executed the previous experiment again using the "hardened" access point. The equivalent results can be seen in Figure 6. From this graph it is difficult to tell that the attack is active, and the client nodes continue their activity oblivious to the misdirection being sent to the access point.

However, our proposed solution is not without drawbacks. In particular, it opens up a new vulnerability at the moment in which mobile clients roam between access points. The association message is used to determine which AP should receive packets destined for the mobile client. In certain circumstances leaving the old association established for an additional period of time may prevent the routing updates necessary to deliver packets through the new access point. Or, in the case of an adversary, the association could be kept open indefinitely by spoofing packets from the mobile client to the spoofed AP – keeping the association current. While both these

situations are possible, we will argue that they are unlikely to represent a new threat in practice.

There are two main infrastructure configurations that support roaming. For lack of a better name we refer to these as "intelligent" and "dumb". In the "intelligent" configuration the access points have an explicit means of coordination. This coordination can be used to, among other things, update routes for and transfer buffered packets between access points when a mobile node changes associations. Since there is not currently a standard for this coordination function, AP's offering such capabilities typically use proprietary protocols that work only between homogenous devices. In contrast "dumb" access points have no explicit means of coordination and instead rely on the underlying layer-two distribution network (typically Ethernet) to reroute packets as a mobile client's MAC address appears at a new AP (and hence a new Ethernet switch port).

Intelligent infrastructures, due to their preexisting coordination, are easily modified to avoid the aforementioned problems caused by the deassociation timeout. Since the mobile node must associate with the new access point before it can transmit data, and since the access points are coordinated (either directly or through a third party), the old access point can be informed when the mobile node makes a new association. Based on this information the old access point can immediately honor the clients deauthentication request. While an attacker can spoof packets from the mobile host to create

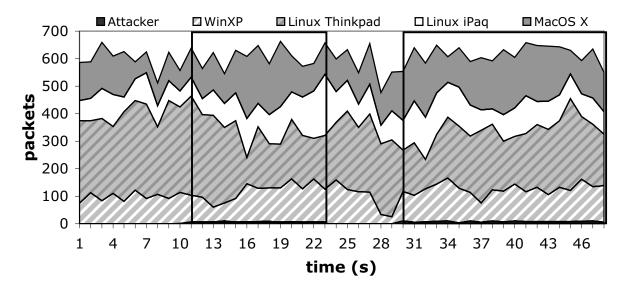


Figure 6: Packets sent by each of the 4 client nodes during the deauthentication attack with an access point modified to defend against this attack. The first attack, against the MacOS client, started at second 10 and lasted 12 seconds. The second attack against all the clients started at 30 and lasted through the end of the trace. The attacking node consumes a negligible amount of bandwidth due to the rate limiting.

confusion, this vulnerability exists without the addition of the deferred deassociation mechanisms we have described.

Dumb infrastructures are slightly more problematic because of their lack of coordination and reliance on the underlying network topology. If that underlying topology is a broadcast medium, which is a rarity these days, there is no problem because all packets are already delivered to all access points. If the underlying topology is switched, then a protocol is used (typically a spanning tree distribution protocol) to distribute which MAC addresses are served by which ports. Existing switches already gracefully support moving a MAC address from one port to another, but have problems when one MAC address is present across multiple ports. In the nonadversarial case the mobile node will switch access points, proceed to send data using the new access point, and cease sending data through the old access point. From the switches perspective this is equivalent to a MAC switching ports. The mobile node may not receive data packets until it has sent one – allowing the switch to learn its new port – but that limitation applies regardless of the deauthentication timeout. In the adversarial case the attacking node could generate spoofed traffic designed to confuse the switch. However, this does not represent a significant new vulnerability – even without the delay on deauthentication/disassociation an attacker can spoof a packet from an mobile client in order to create this conflict (including a WEP protected packet

after key recovery).

4.3 Virtual carrier-sense attack

Motivated by the success of the previous attack, we built an implementation exploiting the NAV vulnerability. We generated a variety of packet streams with a range of large duration values – including continuous runs of RTS frames, CTS frames, and ACK frames destined for APs, hosts and unallocated addresses. We verified that packets were being sent as expected using a separate machine to monitor the channel being targeted. To our surprise, while our implementation carried out the attacks faithfully, they did not have the expected impact. We repeated these experiments using both Lucent WavePoint II and Apple Airport Extreme access points and with a variety of host NIC cards, all with the same results. After careful examination of traces collected during these attacks we have come to the conclusion that most of the devices available to us do not properly implement the 802.11 MAC specification and are improperly resetting their NAV. In particular, we have witnessed APs and NICs alike emit packets within a millisecond after the broadcast of a CTS frame with a duration of 32767. Figure 7 shows a trace excerpt illustrating this behavior – the initial CTS frame should keep the channel idle for 32ms, and yet after scarcely a millisecond has passed the channel is in use by another host. Such activity should be impossible under the 802.11 standard since nodes

Time	Src	Dest	Duration (ms)	Type
1.294020		:00:15:01	32767	802.11 CTS
1.295192	.10.2			TCP Data
1.295192	.10.2	.1.2	258	ICP Data
1.296540		:ea $:$ e $7:$ 0f	0	802.11 Ack
1.297869	.1.2	.10.2	258	TCP Data
1.299084		:ea $:$ e $7:$ 0f	0	802.11 Ack
1.300275	.1.2	.10.2	258	TCP Data
1.300439		:ea $:$ e $7:$ 0f	0	802.11 Ack
1.302538		:00:15:01	32767	802.11 CTS
1.306110		:00:15:01	32767	802.11 CTS
1.309543	.10.2	.1.2	258	TCP Ack
1.309810		:ea $:$ e $7:$ 0f	0	802.11 Ack
1.312237	.1.2	.10.2	258	TCP Data
1.313452		:ea:e7:0f	0	802.11 Ack

Figure 7: Excerpt from a typical virtual carrer-sense attack trace using CTS frames. The addresses have been shortened for brevity. MAC address :ea:e7:0f is the access point, and :00:15:01 is an unallocated MAC address. .1.2 is the uploading client, and .10.2 is the receiving machine. The first TCP data frame is sent 1.1 ms after a CTS that reserved the medium for > 32 ms. In the second CTS sequence the data frame is sent after 3.4 ms.

receiving the CTS cannot assume that they will be able to sense the carrier (or even significant radio energy) since the transmitter may be a hidden terminal. We have not conducted a thorough survey of 802.11 gear, so these deficiencies may be unique to the hardware in our environment. However, given the prevalence of the Choice design we would not be surprised if this bug is prevalent.

Under the assumption that these bugs will be removed in future 802.11 products (since they effectively prevent RTS/CTS from working as well as the 802.11 Point Coordinator Function and all related Quality-of-Service services based on 802.11) the remainder of this section explores the NAV vulnerability in the context of the popular ns simulator (which implements the protocol faithfully).

We implemented the virtual carrier-sense attack by modifying the ns [NS] 802.11 MAC layer implementation to allow arbitrary duration values to be sent periodically, 30 times a second, by the attacker. The attacker's frames were sent using the normal 802.11 access timing restrictions, which was necessary to prevent the attacker from excessively colliding with other in-flight frames (and thereby increase the amount of work required of the attacker). In addition the attacker was modified to ignore all duration values transmitted from any other node. The network topology was chosen to mimic many existing 802.11 infrastructure deployments: a single access point node, through who all traffic was being sent,

18 static client nodes and 1 static attacker node, all within radio distance of the access point. As with the previous experiments, ftp was used to generate the long-lived network traffic. We simulated attacks using ACK frames with large duration values, as well as the RTS/CTS sequence described earlier. Figure 8 shows the ACK flavor of the virtual carrier-sense attack in action, but both provided similar results: the channel is completely blocked for the duration of the attack.

The virtual carrier-sense attack is much harder to defend against in practice than the deauthentication attack

One approach to mitigate its effects is to place a limit on the duration values accepted by nodes. Any packet containing a larger duration value is simply truncated to the maximum value allowable. Strict adherence to the required use of the NAV feature indicates two different limits: a low cap and a high cap. The low cap has a value equal to the amount of time required to send an ACK frame, plus media access backoffs for that frame. The low cap is usable when the only packet that can follow the observed packet is an ACK or CTS. This includes RTS and all management (association, etc) frames. The high cap, on the other hand, is used when it is valid for a data packet to follow the observed frame. The limit in this case needs to include the time required to send the largest data frame, plus the media access backoffs for that frame. The high cap must be used in two places: when observing an ACK (because the ACK my be part of a MAC level fragmented packet) and when observing a CTS.

We modified our simulation to add these limits, assuming that a value of 1500 bytes as the largest packet. While this is not strictly the largest packet that can be sent in an 802.11 network, it is the largest packet sent in practice because 802.11 networks are typically bridged to Ethernet, which has a roughly 1500 byte MTU. Figure 9 shows a simulation of this defense under the same conditions as the prior simulation. While there is still significant perturbation, many of the individual sessions are able to make successful forward progress. However, we found that simply by increasing the attacker's frequency to 90 packets per second, the network could still be shut down. This occurs because the attacker is using ACK frames, whose impact on the NAV is limited by the high cap.

To further improve upon this result requires us to abandon portions of the standard 802.11 MAC functionality. At issue is the inherent trust that nodes place in the duration value sent by other nodes. By considering the different frame types that

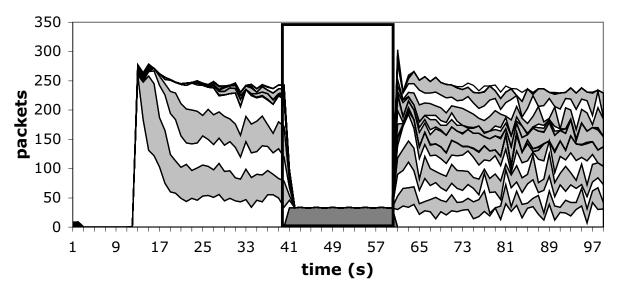


Figure 8: Results from the ACK based virtual carrier-sense attack simulation with 18 client nodes. The attack begins at time 40 and ends at time 60. The dark region at the bottom of the graph during the attack is the attacker.

carry duration values we can define a new interpretation of the duration that allows us to avoid most possible DoS attacks. The four key frame types that contain duration values are ACK, data, RTS, and CTS, and we consider each in turn.

Under normal circumstances the only time a ACK frame should carry a large duration value is when the ACK is part of a fragmented packet sequence. In this case the ACK is reserving the medium for the next fragment. If fragmentation is not used then there is no reason to respect the duration value contained in ACK frames. Since fragmentation is almost never used (largely due to the fact that default fragmentation thresholds significantly exceed the Ethernet MTU) removing it from operation altogether will have minimal impact on existing networks.

Like the ACK frame, the only legitimate occasion a data frame can carry a large duration value is if it is a subframe in a fragmented packet exchange. Since we have removed fragmentation from the network, we can safely ignore the duration values in all data frames.

The third frame type to be concerned with is the RTS frame. The RTS frame is only valid in an RTS-CTS-data transmission sequence. If an RTS is seen on the network, it follows that the node seeing the RTS will also be able to observe the data frame. The 802.11 specification precisely defines the time a CTS frame, and subsequent data frame, will be sent. Therefore the duration value in the RTS packet can be treated speculatively – respected until such

time as a data frame should be sent. If the data frame is not observed at the correct time, either the sender has moved out of range or the RTS request was spoofed. In either case it is safe for the other node to undo the impact of this duration on the NAV. This interpretation is, in fact, allowed under the existing 802.11 standards.

The last frame to consider is the CTS frame. If a lone CTS frame is observed there are two possibilities: the CTS frame was unsolicited or the observing node is a hidden terminal. These are the only two cases possible, since if the observing node was not a hidden terminal it would have heard the original RTS frame and it would be handled accordingly. If the unsolicited CTS is addressed to a valid, in-range node, then only the valid node knows the CTS is bogus. It can prevent this attack by responding to such a CTS with a null function packet containing a zero duration value - effectively undoing the attackers channel reservation. However, if an unsolicited CTS is addressed to a nonexistent node, or a node out of radio range, this is indistinguishable from a legitimate hidden terminal. In this case, there is insufficient information for a legitimate node to act. The node issuing the CTS could be an attacker, or they may simply be responding to a legitimate RTS request that is beyond the radio range of the observer.

An imperfect approach to this final situation, is to allow each node to independently choose to ignore lone CTS packets as the fraction of time stalled on such requests increases. Since hidden terminals are

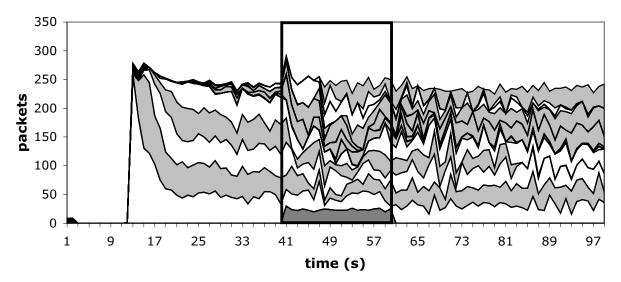


Figure 9: Results from the ACK based virtual carrier-sense attack simulation with 18 client nodes modified to implement defense. The attack begins at time 40 and ends at time 60. The dark region at the bottom of the graph during the attack is the attacker.

a not a significant efficiency problem in most networks (as evidenced by the fact that RTS/CTS are rarely employed and since the underlying functionality does not seem to work in many implementations) setting this threshold at 30 percent, will provide normal operation in most legitimate environments, but will prevent an attacker from claiming more than a third of the bandwidth using this attack.

It should also be noted that existing 802.11 implementations use different receive and carrier-sense thresholds. The different values are such that, in an open area, the interference radius of a node is approximately double its transmit radius. In the hidden terminal case this means that although the hidden terminal can not receive the data being transmitted, it still detects a busy medium and will not generate any traffic that would interfere with the data, so the possibility of an unsolicited CTS followed by an undetectable data packet is very low.

But ultimately the only foolproof solution to this problem is to extend explicit authentication to 802.11 control packets. Each client-generated CTS packet contains an implicit claim that it was sent in response to a legitimate RTS generated by an access point. However, to prove this claim, the CTS frame must contain a fresh and cryptographically signed copy of the originating RTS. If every client shares keying material with all surrounding access points it is then possible to authenticate lone CTS requests directly. However, such a modification is a significant alternation to the existing 802.11 standard, and it is unclear if it offers sufficient benefits

relative to its costs. In the meantime, the systemlevel defenses we have described provide reasonable degrees of protection with extremely low implementation overhead and no management burden. Should media-access based denial-of-service attacks become prevalent, these solutions could be deployed quickly with little effort.

5 Conclusion

802.11-based networks have seen widespread deployment across many fields, mainly due to the physical conveniences of radio-based communication. This deployment, however, was predicated in part on the user expectation of confidentiality and availability. This paper addressed the availability aspect of that equation. We examined the 802.11 MAC layer and identified a number of vulnerabilities that could be exploited to deny service to legitimate users. We described software infrastructure for generating arbitrary 802.11 frames using commodity hardware and then used this platform to implement versions of the deauthentication and virtual carriersense attacks. We found that the former attack was highly effective in practice, while the latter is only a theoretical vulnerability due to implementation deficiencies in commodity 802.11 gear. In addition to demonstrating the attacks, we described and analyzed potential countermeasures. These countermeasures represent a stopgap measure, one that can be implemented with low overhead on existing hardware, but not a long term substitute for appropriate per-packet authentication mechanisms. Overall, we believe this paper helps to underscore the care that must be taken when deploying 802.11 networks in mission critical applications.

6 Acknowledgements

We would like to thank the anonymous reviewers for their comments and in particular their pointers to the "blackhat" literature. Our shepherd, David Wagner, similarly provided input that was very helpful. We would like to thank Geoffrey Voelker, Anand Balachandran, and Daniel Faria for providing feedback on earlier drafts of this paper. Finally, a special thanks goes to the residents of csl-south at UCSD, who were at times unwitting victims of this research. This work was funded by DARPA Grant N66001-01-1-8933 and NIST Grant 60NANB1D0118.

References

- [Abo02] Bernard Aboba. IEEE 802.1X Pre-Authentication. Presentation to 802.11 WGi, July 2002.
- [ASJZ01] W.A. Arbaugh, N. Shankar, J.Wang, and K. Zhang. Your 802.11 Network has No Clothes. In First IEEE International Conference on Wireless LANs and Home Networks, Suntec City, Singapore, December 2001.
- [BDSZ94] Vaduvur Bharghavan, Alan J. Demers, Scott Shenker, and Lixia Zhang. MACAW: A Media Access Protocol for Wireless LAN's. In Proceedings of the ACM SIGCOMM Conference, London, UK, September 1994.
- [BGW01] Nikita Borisov, Ian Goldberg, and David Wagner. Intercepting Mobile Communications: The Insecurity of 802.11. In Seventh Annual International Conference on Mobile Computing And Networking, Rome, Italy, July 2001.
- [FC02] Daniel B. Faria and David R. Cheriton. DoS and Authentication in Wireless Public Access Networks. In *Proceedings of the First ACM Workshop on Wireless Security (WiSe'02)*, September 2002.

- [Flo02] Reyk Floeter. Wireless Lan Security Framework: void11. http://www.wlsec. net/void11/, 2002.
- [FMS01] Scott Fluhrer, Itsik Mantin, and Adi Shamir. Weaknesses in the Key Scheduling Algorithm of RC4. Lecture Notes in Computer Science, 2259, 2001.
- [GKF02] Vikram Gupta, Srikanth Krishnamurthy, and Michalis Faloutsos. Denial of Service Attacks at the MAC Layer in Wireless Ad Hoc Networks. In *Proceedings of 2002 MILCOM Conference*, Anaheim, CA, October 2002.
- [IEE01] IEEE8021X. Port-based Network Access Control. IEEE Std 802.1x, 2001 Edition. IEEE Standard, June 2001.
- [KV03] Pradeep Kyasanur and Nitin Vaidya. Detection and Handling of MAC Layer Misbehavior in Wireless Networks. In to appearin Proceedings the International Conference on Dependable Sysmes and Networks, San Francisco, CA, June 2003.
- [LB02] Mike Lynn and Robert Baird. Advanced 802.11 Attack. Black Hat Briefings, July 2002.
- [Lou01] Michael Lowry Lough. A Taxonomy of Computer Attacks with Applications to Wireless. PhD thesis, Virginia PolyTechnic Institute, April 2001.
- [Moo02] Tim Moore. Validating Disassociate Deauth Messages. Presentation to 802.11 WGi, September 2002.
- [NS] NS. VINT Network Simulator. http://www.isi.edu/nsnam/ns/.
- [Sch02] Mike Schiffman. The Need for an 802.11 Wireless Toolkit. Black Hat Briefings, July 2002.
- [SIR02] Adam Stubblefield, John Ioannidis, and Aviel Rubin. Using the Fluhrer, Mantin, and Shamir Attack to Break WEP. In Proceedings of the 2002 Network and Distributed Systems Symposium, San Diego, CA, February 2002.
- [Son] Dug Song. Dsniff Homepage. http://naughty.monkey.org/~dugsong/dsniff/.